

Furniture Typical

Electric Sit-Stand Tables

HT-1, HT-2, HT-3R, HT-3L, HT-4, HT-5, HT-6R, HT-6L, HT-9, HT-10, HT-12, HT-13, HT-14,

	Quant	ity &	Size	S		Product Image
Drawing Typical HT-1 HT-2 HT-3R HT-3L HT-4 HT-5 HT-6R HT-6R HT-7 HT-9 HT-10 HT-13 HT-14		Width 45" 39" 48" 66" 42" 36" 42"			Ht. Range 22" – 48" 22" – 48" 22" – 48" 22" – 48" 22" – 48" 22" – 48" 22" – 48" 22" – 48" 22" – 48" 22" – 48" 22" – 48" 22" – 48" 22" – 48" 22" – 48"	Flat Feet Foot Detail All Tables HT-1,HT-2,HT4,HT5, HT-7, HT-9, HT-10 Two-Leg Table Shapes Three-Leg Table Shapes HT-3R, HT-3L, HT-6R, HT-6L

Salient Characteristics

Product General Specification

See Attachment B Electric Sit-Stand Tables

For purposes of this procurement the above Sierra HX/Flat Foot Adjustable Electric Sit-Stand Tables with Worksurfaces of Peninsula, "L", Rectangular and Custom Shapes as per above.

MATCHING OR EQUAL To: Sierra HX by Workrite Ergonomics

High Pressure Laminate Top: To Be Selected from Standards Edge Banding: 3mm: To Be Selected from Standards Metal Finish: Sierra Silver Powder Coat

Floor Plan Drawings Attached with Typicals HT-1, HT-2, HT-3R, HT-3L, HT-4, HT-5, HT-6R, GH-6L, HT-7, HT-9, HT-10, HT-13, HT-14 Identifications.

All quantities to be verified before final procurement. Use Quantities Above for Bid



Furniture Typical Crank Height Adjustable Tables HT-15

	Quantity & Sizes	s	Product Image
Drawing Typical HT-15	Depth Width 30 48	Ht. Range 25.5"-43"	HT-15
			Flat Feet Two-Leg Table Shape

See Attachment B Crank Height Adjustable Tables

Salient Characteristics

For purposes of this procurement the above Sierra HXL/Flat Foot Crank Height Adjustable Tables with Worksurfaces of Rectangular Shape

Product General Specification

MATCHING OR EQUAL To: Sierra HXL by Workrite Ergonomics

High Pressure Laminate Top: To Be Selected from Standards Edge Banding: 3mm: To Be Selected from Standards

Metal Finish: Sierra Silver Powder Coat

Floor Plan Drawings Attached with Typicals HT-15 Identifications.

All quantities to be verified before final procurement. Use Quantities Above for Bid



Furniture Typical Electric Sit-Stand Table Accessories

A-11, A-13, A-13.1, A-16 & Tools

Quantity (& Sizes	Product Image
Drawing Typical A-13: Tool Bar – 30.5" A-13.1: Tool Bar – 64"	Mounting Clamp Clamp	Privacy Panel
A-16: Tool/Privacy 64"	Clamp	A-13, A-13.1
Pencil Holder	Tool Bar	Frosted Acrylic Privacy A-16
Shelf – 7"	Tool Bar	Panel Installed on Desk Top with Trays & Pencil Holder Double Faced Tool Bars
Folder Tray	Tool Bar	
Letter Tray	Tool Bar	-1" -1" 5"
Accessory Tray	Tool Bar	1.5"
Phone Tray	Tool Bar	7.25" 2.75" 1" 2.25"
Monitor Arm - Single	Tool Bar	Tool Bar Front view Side view Top view Front view
Desk Light – Single	Tool Bar	
		Tool Bar & Privacy Panel Component Dimensions

Salient Characteristics

Product General Specification

See Attachment B Electric Sit-Stand Tables For purposes of this procurement the above Workcenter Accessories for Adjustable Electric Sit/Stand Tables. Components Shown/Described Above.

MATCHING OR EQUAL To: Workcenter by Workrite Ergonomics

Finish: Silver Tool Bar

Finish: Frosted Acrylic Panels

Finish: Silver Tools

All quantities to be verified before final procurement.

Use Quantities Above for Bid



Furniture Typical Electric Sit-Stand Table

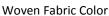
Woven Roll-up Modesty Wire Management

Quantity & Sizes

Drawing Typical Mounting **Woven Modesty Panel** Clips **Under Counter Molded** Wire Way -48" Screws Wire Manager-54" Screws Desk Top Power/USB Clamp Center Drawer Screws

Product Image







Roll-up Woven Modesty Panel Installed under Desk Top



Wire Management



Wire Way



Desk Top Power USB

Salient Characteristics

Product General Specification

See Attachment B **Electric Sit-Stand Tables** For purposes of this procurement of the Workcenter Accessory Components Shown/Described above.

MATCHING OR EQUAL To: Workcenter by Workrite

Ergonomics

Finish: Natural Aluminum Tool Bar Finish: Frosted Acrylic Panels

Finish: Silver Tools

All quantities to be verified before final procurement.

Use Quantities Above for Bid

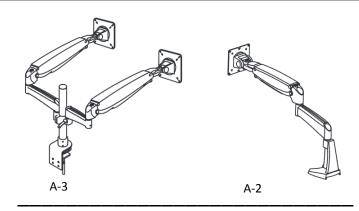


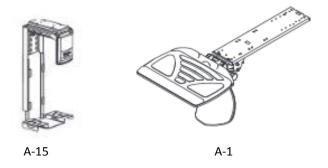
Furniture Typical Ergonomic Accessories A-1, A-2,A-3, A-15,

Quantity & Sizes

Product Image

Drawing Typical	Mounting
A-1: Keyboard Tray-Universal	Track
A2: Monitor Arm Single	Grommet/ Clamp
J	Grommet/
A-3: Monitor Arm Double	Clamp
A-15: CPU Holder- Universal	Track





Salient Characteristics

Product General Specification

See Attachment C Ergonomic Accessories

For purposes of this procurement of the above monitor arms, CPU holders and keyboard supports

MATCHING OR EQUAL To: Conform monitor arms, 920 Series CPU holders and Banana Board universal keyboard support by Workrite Ergonomics

Finish: Silver

All quantities to be verified before final procurement. Use Quantities Above for Bid