12640 - Desks Summary of Desks (D-, WB-)

Spec Item No.	Furniture Selection	Manufacturer	Quantity
	Teknion Desk System Performance Specifications		
D-01	Sit / Stand Desk (60" x 30")	Teknion	72
D-02	Sit / Stand Desk (48" x 30")	Teknion	227
D-03	"L" Shaped Unit - Left Hand with Overhead Bin	Teknion	70
D-04	"L" Shaped Unit - Right Hand with Overhead Bin	Teknion	71
D-05	"L" Shaped Unit - Left Hand; Notched	Teknion	23
D-06	"L" Shaped Unit - Right Hand; Notched	Teknion	25
D-07	Desk "U" Unit with Notched Corner and Sit/Stand "P" Shaped Desk	Teknion	5
D-08	Desk "U" Unit with Notched Corner and Sit/Stand "P" Shaped Desk	Teknion	10
D-09	"U" Shaped Unit - Left Hand with Overhead Bin	Teknion	7
D-10	"U" Shaped Unit - Right Hand with Overhead Bin	Teknion	7
D-11	Desk, Corner Unit	Teknion	1
D-12	Desk, Corner Unit	Teknion	1
D-13	Straight Surface with (2) Peds on Left	Teknion	16
D-14	Straight Surface with (2) Peds on Right	Teknion	17
D-15	"L" Shaped Unit Without Bins	Teknion	1
D-16	Shell (60" x 24")	Teknion	2
D-17	Sit / Stand Desk (48" x 24")	Teknion	11
D-18	Sit / Stand Desk (60" x 24")	Teknion	22

12640 - Desks Summary of Desks (D-, WB-)

Spec Item No.	Furniture Selection	Manufacturer	Quantity
D-19	Mobile Desk with CPU Holder (48" x 24")	Teknion	2
D-20	Straight Surface with (1) Ped	Teknion	1
D-21	Standard Desk with Ped on Right (60" x 30")	Teknion	1
D-22	Sit / Stand Desk (54" x 30")	Teknion	14
D-23	Sit / Stand Mobile Desk (48" x 30")	Teknion	2
D-24	Fixed Desk with Single Pedestal	Teknion	3
D-25	Straight Surface with Pedestal	Teknion	1
	Lista - Lab Work Benches, Tables and Storage Cabinet Performance Requirements		
WB-01	Workbench (48" x 30")	Lista International	4
WB-02	Workbench "L" Shaped (96" x 30") with 60" Left Return	Lista International	1
WB-03	Workbench (72" x 30")	Lista International	1
WB-04	Workbench (120" x 30")	Lista International Corporation	1

# VA Puget Sound Health Care System (VAPSHCS) Building 101, Seattle, WA

Furniture Specification
Printed: April 25, 2017

12640 - Desks

Furniture

Selection Description

Desks Teknion Desk System Performance Specifications

#### Multi-Level Workstations - Height Adjustable

#### Overview

- a. Height-adjustability, available on freestanding desk or multi-level workstation comprised of a secondary desk and run-off, should be composed of a lifting mechanism integrated in one or two Bevel bases.
- b. The Bevel Base is composed of two metal skins 20 gauge, available in Foundation, Mica and Coordinate Color.
- c. Worksurface shall be available in Solid or Glass Worksurface
- d. Solid worksurfaces shall be available in 1" TFL-(Thermally Fused Laminate) and 1-3/16", 1-9/16" HPL (High Pressure Laminate) or Flintwood. (see Finishes section)
- e. When 1" (D) and 1-3/16" (M) thickness is specified, gables shall be 1" thick.
- f. When 1-9/16" (X) thickness is specified, gables shall be 1-9/16" thick.
- g. Solid Laminate worksurface edges shall be protected with 3 mm polyethylene Straight Trim and the laminate gable edges shall be protected with 1.5 mm Polyethylene plastic Straight Trim.
- h. Glass Worksurface shall be offered in the thickness 3/8" (10 mm) Back-Painted tempered glass.
- i. When the glass worksurface is specified, End Panel for Bevel Base shall be 1/4" (6 mm) Back-Painted tempered glass. A protective metal trim will match Back-Painted Glass finish.
- j. The glass surface edges and corners are chamfered-flat polished and dubbed-corner.
- k. Power Tray shall manage wires below the worksurface and a Mounting Bracket allow installation RLPP Power Bar in fixed position.
- I. All dimensions shall be nominal, widths are reduced by a 0.5% factor.
- m. Levelers shall provide an adjustment range of 3".

### **Lifting System**

a. Height-adjustability range shall be sit to stand:

Height-Adjustable Run-Off mounted on High Secondary Desk = 29-43" height

Height-Adjustable Run-Off mounted on Low Secondary Desk = 26-43" height

Height-Adjustable Freestanding Desk = 29-43" height

Weight Capacity

Solid Top 1" (D) = 150 lbs.

Solid Top 1-3/16" (M) = 150 lbs.

Solid Top 1-9/16''(X) = 100 lbs.

Glass Top: 100 lbs.

The lifting column shall be DESKLINE system from Linak with low noise level.

Teknion Desk System Performance Specifications (cont.)

# VA Puget Sound Health Care System (VAPSHCS) Building 101, Seattle, WA

Furniture Specification
Printed: April 25, 2017

12640 - Desks

Furniture

Selection Description

Desks Teknion Desk System Performance Specifications

Teknion Desk System Performance Specifications (cont.)

Electric Control Box shall be plug & play and concealed in the Power Tray. It shall plug directly in the building wall outlet. The power cord shall be 120" length, allowing an excess cord of 92" to 107" (depending of the control box position and the length the worksurface) from the bottom of the Height-Adjustable Leg.

The adjustable desks shall feature hardware based anti-collision technology PIEZO™ from Linak. A sensor integrated in the lifting column reacts at any obstruction when raising or lowering the desk, then halts and reverses to avoid collision.

Control Box uses a maximum current of 4.25A.

Two under-worksurface switches can be specified:

- 1. Up/Down Function (Standard (S))
- 2. Programmable function with three memory settings and a display (D)

The Switch is 0.1 Watt resting power draw (low voltage)

### Secondary Desks - Height-Adjustable Desks

- a. Secondary Desks for Height-Adjustable Run-Off shall always be installed against a building wall.
- b. Height-Adjustable Run-Off must be installed only in specified location (worksurface cut-out)
- c. The maximum unsupported span shall be 66" with Storage mounted and 78" without mounted storage. A Storage for secondary desk or the U-channel of Height-Adjustable Run-Off shall be considered as a support.
- d. Low Secondary Desks shall be 17-1/4" high.
- e. High Secondary Desks shall be 26-3/4" high.
- f. Reinforcing bars shall be required and included for all Secondary Desks and shall be made of steel HRPO sheet 11ga (Hot Rolled Pickled & Oiled).
- g. Secondary Desks shall include 4"h levelers.
- h. Cable shall be managed through height-adjustable post leg or optional rectangular grommet.

## Run-off - Height-Adjustable

- a. Height-Adjustable Run-off Worksurfaces shall be mounted above a Secondary Desk for Height-Adjustable Desk only.
- b. The Height-Adjustable Run-off shall come with one Height-Adjustable Bevel Base and one Height-Adjustable Leg.
- c. Reinforcing bars shall be included for 1" and 1-3/16" & 1-9/16" Height-Adjustable Run-off Worksurfaces.
- d. The reinforcing bar shall be made of steel HRPO sheet 14ga (Hot Rolled Pickled & Oiled).
- e. A U-Channel with Levelers shall allow to fix the lifting mechanism to the Secondary Desk.
- f. A Metal cover shall hide the lifting mechanism and allow electricity management.
- g. The hardware, metal cover and bracket should be available in Foundation, Mica and Coordinate Color.

Teknion Desk System Performance Specifications (cont.)

Prepared by Sparks Management Inc.

**Furniture Specification** 

Printed: April 25, 2017

12640 - Desks

#### Furniture

# Selection Description

Desks Teknion Desk System Performance Specifications

Teknion Desk System Performance Specifications (cont.)

- h. A Storage for Secondary Desk (BSSO, BSSM or BSSHA) is mandatory to cover the U-Channel under the Secondary Desk
- i. Run-off can be installed in two position from rear end of Secondary Desk:
  - 1. Without wall panel: 1" recessed allows up/down movement without damaging the building wall.
  - 2. With Wall Panel: 3" recessed allows up/down movement without interference with the Accessory Rail.
- j. Rectangular Grommet shall be optimized for MAST Monitor Arm (YMST\_) application.
- k. Square Grommet shall be specified for the installation of worksurface mount electric solution, Power Cube. No grommet cover included.

#### <u>Freestanding Desk – Height-adjustable</u>

- a. The Freestanding desk shall come with two height-adjustable Bevel Bases.
- b. A modesty panel shall be mandatory and is available in laminate or glass.
- c. A clearance of 3/8" between the worksurface and the modesty panel to route cables.
- d. The bevel base shall allow integrated cable management
- e. Reinforcing bars shall be included for 1" and 1-3/16" & 1-9/16" Height-Adjustable Freestanding Worksurfaces.
- f. The reinforcing bar shall be made of steel HRPO sheet 14ga (Hot Rolled Pickled & Oiled).
- g. Rectangular Grommet shall be optimized for MAST Monitor Arm (YMST\_) application. Square Grommet shall be specified for the installation of worksurface mount electric solution, Power Cube. No grommet cover included.

#### **Optional Modesty Panel**

a. Laminate modesty panels shall be constructed of a 1" thick particle board LPL with two faces. It shall be protected with a 1.5 mm plastic Straight Trim.

#### Supports

a. Angled Legs shall be available in Foundation and Mica colors. It shall include a 4"h black leveler with an aluminum leveler cover-same color of leg.

#### **Mounted Storage & Accessories**

a. Depending on the storage type, hinged doors shall be available in 11/16" thick laminate and in back-painted, frosted or clear tempered glass (4mm) which shall be inserted in a 11/16" thick aluminum frame available in Foundation and Mica colors or Clear Anodized.

Teknion Desk System Performance Specifications (cont.)

**Furniture Specification** 

Printed: April 25, 2017

12640 - Desks

Furniture

Selection Description

Desks Teknion Desk System Performance Specifications

Teknion Desk System Performance Specifications (cont.)

#### **Standard and Cubic Overhead Cabinets**

- a. Cubic Overhead case and doors shall also be offered in Flintwood construction. (see Finishes section).
- b. Standard and Cubic Overhead case shall also include a metal shelf made with a #18 gauge metal sheet bent to recreate 1" thick and fixed to case and divider with screws. Shelf shall be finished in Foundation, Mica and Coordinate colors (see Finishes section).
- c. Overhead hinged doors shall be handled with the fingertips.
- d. All overhead are shipped assembled.

## **Freestanding Storage & Accessories**

a. Case bottom shall be made of two #22 gauge steel struts. A flanged nut designed for metal storage shall provide structural integrity for levelers and casters.

#### **Power & Data Distribution**

- a. Under-worksurface Wire Management Clips shall easily manage wires underneath the worksurface.
- b. No tools shall be necessary for installation.
- c. The Cable Tray shall attach to the underside of a worksurface to manage excess wires.
- d. Shall be 12" wide.
- e. Shall accept Under-Worksurface Plug-In Power Bar with no tools required for installation.
- f.
- Shall come with an opening of 2.71"x1.38" to accommodate Voice/Data faceplates (not included).
- Shall be finished in Black ABS.

## g. **Standards**

- a. Shall comply with the following:
  - ANSI/BIFMA (American National Standard for Office Furnishings/Business & Institutional Furniture Manufacturers Association):
  - X5.5-2008, Desk/Table Products-Tests;
  - X5.9-2012, Storage Units-Tests;
  - e3-2014, Furniture Sustainability Standard, Level 2;
  - ANSI A208.1-2009 American National Standard for Particleboard (Grade M-2)
  - NEMA LD3-2005: (National Electrical Manufacturers Association): Standard for high pressure plastic laminate;
  - CAN/CGSB-44.227-2008: Canadian General Standard Board, Free-standing Office Desk Products and Components;
  - CSA Z412-2000 Guideline on Office Ergonomics
  - BIFMA G1-2013: ERGONOMICS GUIDELINE FOR FURNITURE USED IN

Teknion Desk System Performance Specifications (cont.)

Prepared by Sparks Management Inc.

**Furniture Specification** 

Printed: April 25, 2017

12640 - Desks

**Furniture** 

Selection Description

Desks Teknion Desk System Performance Specifications

Teknion Desk System Performance Specifications (cont.)

#### OFFICE WORK SPACES DESIGNED FOR COMPUTER USE

- Greenguard (Indoor Air Quality Program): UL 2818 2013 Standard for Chemical Emissions for Building Materials, Finishes and Furnishings.
- ANSI/BIFMA X7.1-2011, American National Standard for Formaldehyde and TVOC Emissions of Low-emitting Office Furniture Systems and Seatings.
- b. Our plants and our administrative offices are certified International Organization for Standardization:
  - ISO 9001:2008: Quality Management System;
  - ISO 14001:2004: Environmental Management System.
- c. LEED (Leadership in Energy and Environmental Design): Teknion has strategically aligned both its product portfolio and information systems support to the LEED rating and certification program developed by the U.S. Green Building Council (USGBC).
- d. Some products shall be available with optional FSC certified wood.

#### **Finishes**

- a. Laminate:
  - 11/16" LPL: particle board 11/16", 42.5 lbs/ft. density, low pressure laminate on two faces. Shall be available in Source Laminate colors.
  - 11/16" HPL: particle board 11/16", 42.5 lbs/ft. density, high pressure laminate .030" thick and corresponding backer.
  - (D): 1" LPL: particle board 1", 42.5 lbs/ft. density, low pressure laminate on two faces. Shall be available in Source Laminate colors.
  - (M): 1-3/16" HPL: particle board 1-1/8" thick, 42.5 lbs/ft. density, high pressure laminate .030" thick and corresponding backer for a total thickness of 1-3/16". Shall be available in Foundation Laminate colors.
  - (X): 1-9/16" HPL: particle board 1-1/2" thick, 42.5 lbs/ft. density, high pressure laminate .030" thick and corresponding backer for a total of thickness of 1-9/16". Shall be available in Foundation Laminate wood print colors only.
- b. Wood
  - Teknion refers to "Flintwood" for wood finish in Expansion Casegoods.
  - Flintwood surfaces should be constructed with .032" reconstituted wood veneer and backing sheet (BKL) applied to a particle board.
  - An adhesive shall be used between layers over 100% of surface.
  - 1-3/16" thickness shall be made with 1-1/8" thick particle board.
  - 1" thickness shall be made with 1" thick particle board.
  - 11/16" thickness shall be made with 5/8" thick particle board.

Teknion Desk System Performance Specifications (cont.)

Prepared by Sparks Management Inc.

# VA Puget Sound Health Care System (VAPSHCS) Building 101, Seattle, WA

Furniture Specification
Printed: April 25, 2017

12640 - Desks

**Furniture** 

Selection Description

Desks Teknion Desk System Performance Specifications

Teknion Desk System Performance Specifications (cont.)

#### Metal:

- Teknion refers to "Foundation", "Mica" and "Accent" for metal finish.
- Coordinate colors are solid colors that can be used to match wood prints.
- Metal paint shall be hybrid powder (Epoxy and Polyester).

#### Edge Trim

- All exposed core material shall be covered with edge trim.
- Thickness and material shall vary depending of applications:

#### **Worksurface**

- Source and Foundation Laminate Worksurface with "Straight" Edge Trim shall be made of 3 mm thick PP (Polypropylene), applied on all worksurface with Foundation finishes.
- Flintwood Worksurface edge Trim shall be made of 2.8mm thick wood matching (2 layers) on user and visitor edges and 1.4 mm on other edges.

#### Other components

- Edge trim with Source and Foundation Laminate finishes shall be made of 1.5 mm thick PP (Polypropylene)
- Edge Trim with Flintwood Worksurface shall be made of 1.4mm thick wood matching.

#### Grommets:

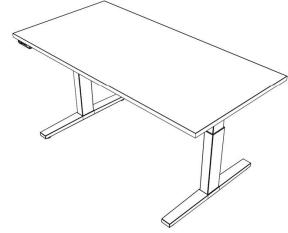
- Rectangular Worksurface Grommets shall be made of Polyoxymethylene (POM) and are available in Clear Anodized Coordinate (AC), Graphic Steel (L), Storm White (Q), Very White (V) and Platinum (7).
- Elliptical Worksurface Grommets shall be made of Polypropylene (PP) and are available in Foundation, Mica and Source Laminate colors.

Prepared by Sparks Management Inc.

12640 - Desks

Spec			
Item	Furniture		
No.	Selection	Qty	Description
D-01	Sit / Stand	72	As Manufactured by Teknion
	Desk		
	(60" x 30")		Each Desk to Consist of Expansion Items:

Qty Cat.	Part #	Option Group	Part Description
(1) TCO	LVWR1	(R3060	Livello Height Adjustable
			Workstation Table, Counterbalance,
			Counterbalance LE, Right,
			60"w. x 30"d. x 26" - 43"h.
	~A	Surface Finishes	Foundation Laminate
	2A	Foundation Laminate	Mercurial Walnut
	8	Edge Trim Style	Flat Trim
	4A	Edge Trim Colors	Mercurial Walnut
	~Founda	al Base Finish	Foundation Colors
	6	Foundation Colors	Crisp Grey (Matte)
	NN	Data / Electrical	None
	D	Switch	None
	E	Wire Management	E-Chain

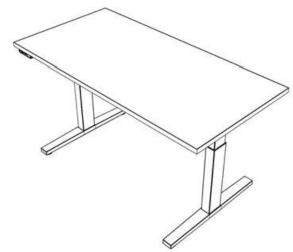


Locations:							
	1E66	2	1W52	3	4W43	1	
	1E68	2	2E22	1	4W50	1	
	1E70	2	2E48	2	5E24	1	
	1E71	2	2E50	2	5W52	2	
	1E75	2	2W07	18	5W59	2	
	1E77	2	2W14	2	5W63	2	
	1W21	1	2W29	1	GW35	1	
	1W25	1	2W50	1	GW52	10	
	1W30	1	3W10	1	GW85	4	
	1W34	1	4W31	1			

12640 - Desks

Spec				
Item	Furniture			
No.	Selection	Qty	Description	
D-02	Sit / Stand	227	As Manufactured by Teknion	
	Desk			
	(48" x 30")		Each Desk to Consist of Expansion Items:	

Qty Cat.	Part #	Option Group	Part Description
(1) TCO	LVWR1XR	3048	Livello Height Adjustable
			Workstation Table, Counterbalance,
			Counterbalance LE, Right,
			48"w. x 30"d. x 26" - 43"h.
	~A	Surface Finishes	Foundation Laminate
	2A	Foundation Laminate	Mercurial Walnut
	8	Edge Trim Style	Flat Trim
	4A	Edge Trim Colors	Mercurial Walnut
	~Foundat	Base Finish	Foundation Colors
	6	Foundation Colors	Crisp Grey (Matte)
	NN	Data / Electrical	None
	D	Switch	None
	E	Wire Management	E-Chain



Locations:					
1E29	1	2E68 1	3W39	1	
1E31	1	2E69 1	3W41	1	
1E41	1	2E70 1	3W42	1	
1E43	1	2E71 1	3W43	1	
1E45	1	2E75 1	3W47	1	
1E47	1	2E76 1	3W52	1	
1E48	1	2W30 1	3W53	1	

D-02 Sit / Stand Desk (48" x 30") (cont.)

12640 - Desks

D-02 Sit / Stand Desk (48" x 30") (cont.)

Location	is:					
	1E49	1	2W31 1	3W54	1	
	1E50	1	2W32 1	3W56	1	
	1E51	1	2W33 1	3W57	1	
	1E53	1	2W34 1	3W59	1	
	1E55	1	2W35 1	3W61	1	
	1E56	1	2W37 1	3W63	1	
	1E57	1	2W38 1	3W65	1	
	1E58	1	2W39 1	3W67	1	
	1E59	1	2W40 1	3W69	1	
	1E61	1	2W41 1	4E37	1	
	1E62	1	2W42 1	4E39	1	
	1E63	1	2W43 1	4E41	1	
	1E64	1	2W44 1	4E43	1	
	1E65	1	2W45 1	4E45	1	
	1E67	1	2W47 1	4E47	1	
	1E69	1	2W49 1	4E48	1	
	1W15	1	2W51 1	4E49	1	
	1W35	1	2W52 1	4E50	1	
	1W36	1	2W53 1	4E51	1	
	1W37	1	2W54 1	4E53	1	
	1W38	1	2W55 1	4E54	1	
	1W39	1	2W56 1	4E55	1	
	1W40	1	2W57 1	4E56	1	
	1W41	1	2W58 1	4E57	1	
	1W42	1	2W59 1	4E58	1	
	1W43	1	2W61 1	4E59	1	
	1W45	1	2W63 1	4E61	1	
	1W47	1	2W65 1	4E63	1	
	1W49	1	2W67 1	4E64	1	
	1W50	1	2W69 1	4E65	1	
	1W51	1	2W80 1	4E66	1	
	1W53	1	2W82 1	4E67	1	
	1W54	1	2W84 1	4E69	1	
	1W55	1	2W86 1	4E71	1	
	1W56	1	2W90 1	4E73	1	
	1W57	1	2W92 1	4W49	1	
	1W58	1	3E25 1	4W51	1	
	1W59	1	3E37 1	4W52	1	

D-02 Sit / Stand Desk (48" x 30") (cont.)

12640 - Desks

D-02 Sit / Stand Desk (48" x 30") (cont.)

Locations:					
1W63	1	3E41 1	4W54	1	
1W65	1	3E43 1	4W55	1	
2E19	1	3E45 1	4W56	1	
2E23	1	3E47 1	4W57	1	
2E25	1	3E49 1	4W58	1	
2E27	1	3E51 1	4W59	1	
2E29	1	3E53 1	4W61	1	
2E37	1	3E55 1	4W63	1	
2E39	1	3E56 1	4W65	1	
2E41	1	3E57 1	4W67	1	
2E43	1	3E59 1	4W69	1	
2E45	1	3E61 1	5W29	1	
2E47	1	3E63 1	5W31	1	
2E49	1	3E65 1	5W33	1	
2E51	1	3E67 1	5W35	1	
2E52	1	3E69 1	5W37	1	
2E53	1	3E71 1	5W39	1	
2E54	1	3E73 1	5W41	1	
2E55	1	3E80A 1	5W43	1	
2E56	1	3E80B 1	5W45	1	
2E57	1	3E80C 1	5W47	1	
2E58	1	3E90A 1	GW41	1	
2E59	1	3E90B 1	GW43	1	
2E61	1	3E90C 1	GW45	1	
2E63	1	3W31 1	GW59	1	
2E64	1	3W33 1	GW61	1	
2E65	1	3W35 1	GW63	1	
2E66	1	3W37 1	GW80	1	
2E67	1		GW89	4	

12640 - D	Desks					
Spec						
Item	Furniture					
No.	Selection	Otv	Desc	ription		
D-03	"L" Shaped	70			red by Teknion	
	Unit - Left				,	
	Hand with		Each	Desk to C	Consist of Expansion Item	is:
	Overhead	Qty	Cat.	Part #	Option Group	Part Description
	Bin	(1)	RCA	BBWAM	MOR5148	Glass Markerboard - Magnetic - Wall
						Panel for Overhead, From Accessory Rail,
						51"h x 48"w (All Thick)
				K7	Glass Finish	Very White
		(1)	DCA	BLAO		LISP/Data Eacoplato Vit
		(1)	KCA	YN	Finish	USB/Data Faceplate Kit Platinum Grey Coordinate
				TIN	FIIIISII	Flatilidili Grey Coordinate
		(1)	RCA	BLED36		Linear LED Light, 36"w
				0	Light Option	Standard
				S	Mounting Option	Standard
				0	Optional Features	Light Only
				Α	Country of Installation	United States or Canada
				AC	Finish	Clear Anodized
		(1)	RCA	BLUSB14	1.	Dual USB Charging Outlet
				YN	Finish	Platinum Grey Coordinate
				D1 4D500	0.401	
		(1)	RCA	BMRS93	048L	Rectangular Corner Desk - Full and Half
						Gables, Wall Access Modesty, 1-3/16"
						Top to extend to create a left extended
						corner surface (24d x 84w x 48w x 30d).
						Left gable is 30"d, right gable is 22"d. Extended end to be supported by a semi-
						supported leg.
				~A	Worksurface Finish	Foundation Laminate
				2A	Foundation Laminate	Mercurial Walnut
				6	Edge Trim Style	Straight Trim
		-		4A	Edge Trim Finish	Mercurial Walnut
				3A	Gable, Modesty &	Mercurial Walnut
					Grommet Finish	

D-03 "L" Shaped Unit - Left Hand with Overhead Bin (cont.)

6

~Found Hardware Finish

**Foundation Colors** 

**Foundation Colors** 

Crisp Grey (Matte)

12640 - Desks

D-03 "L" Shaped Unit - Left Hand with Overhead Bin (cont.)

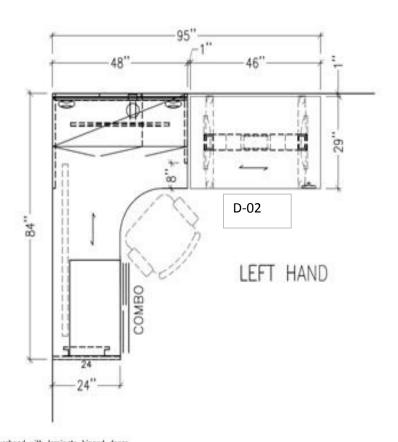
			Consist of:	
Qty	Cat.	Part #	Option Group	Part Description
(1)	RCA	BMWPO	SR6648OC	Wall Panel Std Overhd - Std Desk - With
				Rail, 66"h x 48"w, Center Power/Data
				(Over Pri.) (1-3/16")
		~S	Panel Finish	Source Laminate
		3A	Source Laminate	Mercurial Walnut
		~Found	Accessory Rail Finish	Foundation Colors
		6	Foundation Colors	Crisp Grey (Matte)
(1)	PCΛ	BNSCP18	220281	Metal Combo Pedestal, 18"d x 30"w x
(±)	NCA	DIVISCI 10	33020L	28"h
		~Found	Drawer Front Finish	Foundation Colors
		6	Foundation Colors	Crisp Grey (Matte)
		~Found	Case Finish	Foundation Colors
		6	Foundation Colors	Crisp Grey (Matte)
		9	Pull Style	Rectilinear
		~Found	Pull Finish	Foundation Colors
		6	Foundation Colors	Crisp Grey (Matte)
		K	Key Style	Key Alike
		~	Counterweight Option	No Counterweight
(1)	RCA	BOCLB16	54815	Overhead Cabinet - Solid Hinged Doors,
(-,			- 10-5	16"d x 48"w x 15"h, Wall Panel Mounte
		~A	Door Front Finish	Foundation Laminate
		2A	Foundation Laminate	Mercurial Walnut
		4A	Edge Trim Finish	Mercurial Walnut
		~SrcLam	Case Finish	Source Case for Source Front
		3A	Source Laminate	Mercurial Walnut
		~Coordn	tShelf Finish	Coordinate Colors
		Q9	Coordinate Colors	Mercurial Walnut Coordinate
		K	Key Style	Key Alike
(1)	RCA	BWGG24	4	Semi-Supported Gable with Spacers -
				Solid, 24"d
		3A	Gable Finish	Mercurial Walnut
		~Found	Hardware Finish	Foundation Colors
		6	Foundation Colors	Crisp Grey (Matte)

D-03 "L" Shaped Unit - Left Hand with Overhead Bin (cont.)

12640 - Desks

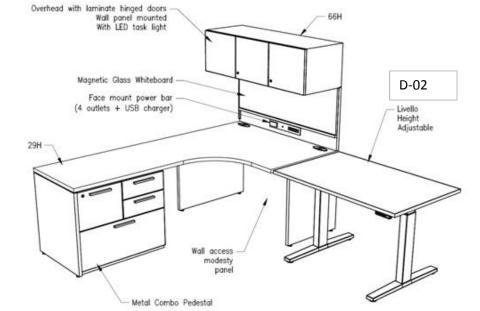
D-03 "L" Shaped Unit - Left Hand with Overhead Bin (cont.)

Size: Overall - 48" x 84"; Left End - 24"d.; Right End - 30"d.



Shown at right: D-02 and D-03

Shown at right: D-02 and D-03



D-03 "L" Shaped Unit - Left Hand with Overhead Bin (cont.)

12640 - Desks

D-03 "L" Shaped Unit - Left Hand with Overhead Bin (cont.)

Locations:				
	1E43	1	3E80B	1
	1E47	1	3W35	1
	1E51	1	3W39	1
	1E55	1	3W52	1
	1E59	1	3W53	1
	1E65	1	3W57	1
	1E69	1	3W61	1
	1W41	1	3W65	1
	1W45	1	3W67	1
	1W49	1	4E37	1
	1W53	1	4E43	1
	1W57	1	4E47	1
	1W61	1	4E51	1
	1W65	1	4E54	1
	2E23	1	4E55	1
	2E37	1	4E59	1
	2E54	1	4E63	1
	2E58	1	4E65	1
	2E63	1	4E66	1
	2E66	1	4E69	1
	2E67	1	4E71	1
	2W33	1	4W49	1
	2W41	1	4W50	1
	2W44	1	4W53	1
	2W45	1	4W54	1
	2W49	1	4W57	
	2W53	1	4W61	1
	2W57	1	4W65	1
	2W61	1	5W29	1
	2W65	1	5W35	1
	2W80	1	5W41	1
	3E37	1	5W45	1
	3E63	1	GW41	1
	3E67	1	GW45	1
	3E71	1	GW61	1

12640 - Desks

Printed: April 25, 2017

.2040 1	CSKS							
Spec								
Item	Furniture							
No.	Selection	Qty	Descr	iption				
D-04	"L" Shaped	71	As Ma	anufactur	ed by Teknion			
	Unit - Right		Cl- 1	DI-+- C		_		
	Hand with		Each	Each Desk to Consist of Expansion Items:				
	Overhead	Qty	Cat.	Part #	Option Group	Part Description		
	Bin	(1)	RCA	BBWAN	1MOR5148	Glass Markerboard - Magnetic - Wall		
						Panel for Overhead, From Accessory		
						Rail, 51"h x 48"w (All Thick)		
				K7	Glass Finish	Very White		
		(1)	RCA	BLAO		USB/Data Faceplate Kit		
				YN	Finish	Platinum Grey Coordinate		
		(1)	RCA	BLED36		Linear LED Light, 36"w		
				0	Light Option	Standard		
				S	Mounting Option	Standard		
				0	Optional Features	Light Only		
				Α	Country of Installation	United States or Canada		
				AC	Finish	Clear Anodized		
		(1)	RCA	BLUSB1	44	Dual USB Charging Outlet		
				YN	Finish	Platinum Grey Coordinate		
		/1\	DCA	BMRS93	D040D	Postangular Corner Dock Full and He		
		(1)	RCA	DIVIK39:	0040N	Rectangular Corner Desk - Full and Ha		

Worksurface Finish

Edge Trim Style

Edge Trim Finish

**Grommet Finish** 

~Found Hardware Finish

Gable, Modesty &

**Foundation Colors** 

Foundation Laminate

D-04 "L" Shaped Unit - Right Hand with Overhead Bin (cont.)

~A

2A

6

4A

3A

6

Gables, Wall Access Modesty, 1-3/16"

extended corner surface (30d x 48w x 84w x 24d). Left gable is 22"d, right gable is 30"d. Extended end to be supported by a semi-supported leg.

Top to extend to create a right

**Foundation Laminate** 

Mercurial Walnut

Mercurial Walnut

Mercurial Walnut

**Foundation Colors** 

Crisp Grey (Matte)

Straight Trim

12640 - Desks

D-04 "L" Shaped Unit - Right Hand with Overhead Bin (cont.)

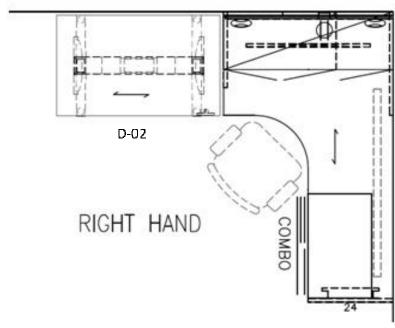
Qty	Cat.	Part #	<b>Option Group</b>	Part Description
(1)	RCA	BMWPO	SR6648OC	Wall Panel Std Overhd - Std Desk -
				With Rail, 66"h x 48"w, Center
				Power/Data (Over Pri.) (1-3/16")
		~S	Panel Finish	Source Laminate
		3A	Source Laminate	Mercurial Walnut
		~Found	Accessory Rail Finish	Foundation Colors
		6	Foundation Colors	Crisp Grey (Matte)
(1)	RCA	BNSCP18	33028R	Metal Combo Pedestal, 18"d x 30" w x 28"h
		~Found	Drawer Front Finish	Foundation Colors
		6	Foundation Colors	Crisp Grey (Matte)
		~Found	Case Finish	Foundation Colors
		6	Foundation Colors	Crisp Grey (Matte)
		9	Pull Style	Rectilinear
		~Found	Pull Finish	Foundation Colors
		6	Foundation Colors	Crisp Grey (Matte)
		K	Key Style	Key Alike
		~	Counterweight Option	No Counterweight
(1)	RCA	BOCLB16	54815	Overhead Cabinet - Solid Hinged Doors 16"d x 48"w x 15"h, Wall Panel Mounted
		~A	Door Front Finish	Foundation Laminate
		2A	Foundation Laminate	Mercurial Walnut
		4A	Edge Trim Finish	Mercurial Walnut
		~SrcLam	Case Finish	Source Case for Source Front
		3A	Source Laminate	Mercurial Walnut
		~Coordn	1Shelf Finish	Coordinate Colors
		Q9	Coordinate Colors	Mercurial Walnut Coordinate
		K	Key Style	Key Alike
(1)	RCA	BWGG24	1	Semi-Supported Gable with Spacers - Solid, 24"d
		3A	Gable Finish	Mercurial Walnut
		_		
		~Found	Hardware Finish	Foundation Colors

D-04 "L" Shaped Unit - Right Hand with Overhead Bin (cont.)

12640 - Desks

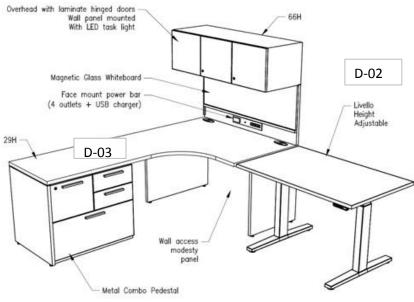
D-04 "L" Shaped Unit - Right Hand with Overhead Bin (cont.)

Size: Overall - 48" x 84"; Left End - 30"d.; Right End - 24"d.



Shown at right: D-02 and D-03

Shown at right: D-02 and D-04



Locations:
------------

1E41	1	2W38	1	4E39	1
1E45	1	2W43	1	4E41	1
1E49	1	2W47	1	4E45	1
1E53	1	2W51	1	4E49	1
1E57	1	2W55	1	4E53	1

D-04 "L" Shaped Unit - Right Hand with Overhead Bin (cont.)

12640 - Desks

D-04 "L" Shaped Unit - Right Hand with Overhead Bin (cont.)

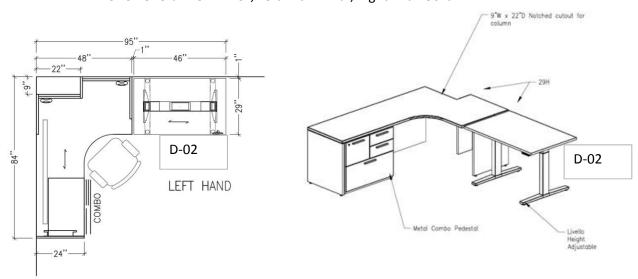
Locations (co	ont.):					
	1E61	1	2W59	1	4E57	1
	1E67	1	2W63	1	4E61	1
	1W35	1	2W67	1	4E64	1
	1W36	1	2W69	1	4E67	1
	1W43	1	2W86	1	4E73	1
	1W47	1	2W92	1	4W43	1
	1W51	1	3E39	1	4W51	1
	1W55	1			4W52	1
	1W59	1	3E61	1	4W55	1
	1W63	1	3E65	1	4W56	1
	2E25	1	3E73	1	4W59	1
	2E29	1	3E90B	1	4W63	1
	<b>2</b> E39	1	3W37	1	4W67	1
	2E52	1	3W41	1	4W69	1
	2E61	1	3W43	1	5W43	1
	2E64	1	3W47	1	5W47	1
	2E65	1	3W59	1	GW43	1
	2E76	1	3W63	1	GW59	1
	2W35	1	3W69	1	GW63	1

12640 - Desks	1	26	40	- [	es)	ks
---------------	---	----	----	-----	-----	----

Spec									
Item	Furniture								
No.	Selection	Qty	Desc	ription					
D-05	"L" Shaped		23 As Manufactured by Teknion						
	Unit - Left Hand;		Each	Desk to C	Consist of Expansion Item	is:			
	Notched	Qty	Cat.	Part #	Option Group	Part Description			
		(1)	RCA	BMRS93	048L	Rectangular Corner Desk - Full and Half			
		` ,				Gables, Wall Access Modesty, 1-3/16"			
						Top to extend to create a left extended			
						corner surface (24d x 84w x 48w x 30d).			
						Left gable is 30"d, right gable is 22"d.			
						Extended end to be supported by a semi-			
						supported leg. Corner to have 9"d x			
						22"w notched cut out for column access			
						with finished edges.			
				~A	Worksurface Finish	Foundation Laminate			
				2A	Foundation Laminate	Mercurial Walnut			
				6	Edge Trim Style	Straight Trim			
				4A	Edge Trim Finish	Mercurial Walnut			
				3A	Gable, Modesty &	Mercurial Walnut			
					Grommet Finish				
				~Found	Hardware Finish	Foundation Colors			
				6	Foundation Colors	Crisp Grey (Matte)			
		/1\	DCA.	BWGG24	1	Sami Supported Cable with Spacers			
		(1)	KCA	DVVGGZ	+	Semi-Supported Gable with Spacers - Solid, 24"d			
				3A	Gable Finish	Mercurial Walnut			
				~Found	Hardware Finish	Foundation Colors			
				6	Foundation Colors	Crisp Grey (Matte)			
		(1)	RCA	BNSCP18	33028L	Metal Combo Pedestal, 18"d x 30" w x 28"h			
				~Found	Drawer Front Finish	Foundation Colors			
				6	Foundation Colors	Crisp Grey (Matte)			
				~Found	Case Finish	Foundation Colors			
				6	Foundation Colors	Crisp Grey (Matte)			
				9	Pull Style	Rectilinear			
				~Found	Pull Finish	Foundation Colors			
				6	Foundation Colors	Crisp Grey (Matte)			
				K	Key Style	Key Alike			
D-05 (co	nt.)			~	Counterweight Option	No Counterweight			

12640 - Desks D-05 (cont.)

Size: Overall - 84" x 48"; Left End - 24"d.; Right End - 30"d.



Shown above: D-02 and D-05

Shown above: D-02 and D-05

# Locations:

1E29	1	2W56	1
1E56	1	3E25	1
1E62	1	3E41	1
1W37	1	3E49	1
2E41	1	3E53	1
2E45	1	3E57	1
2E49	1	3E80A	1
2E53	1	3W31	1
2W31	1	5W31	1
2W37	1	5W37	1
2W52	1	3E45	1
		2E57	1

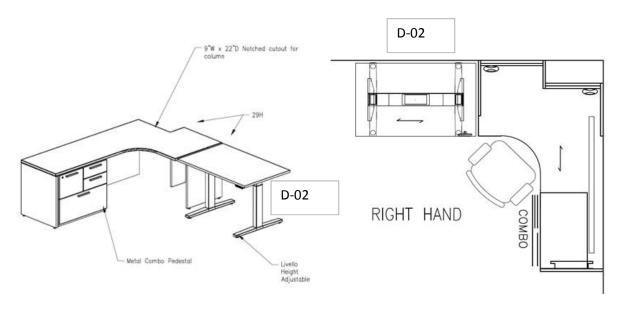
Spec Item No.	Furniture Selection	Otv	Dosc	rintion					
D-06	"L" Shaped			Description As Manufactured by Teknion					
D-00	Unit - Right	25	As Manufactured by Teknion						
	Hand;		Each Desk to Consist of Expansion Items:						
	Notched	Qty	Cat.	Part #	Option Group	Part Description			
		(1)	RCA	BMRS93	048R	Rectangular Corner Desk - Full and Half Gables, Wall Access Modesty, 1-3/16" Top to extend to create a right extended corner surface (30d x 48w x 84w x 24d). Left gable is 22"d, right gable is 30"d. Extended end to be supported by a semisupported leg. Corner to have 9"d x 22"w notched cut out for column access with finished edges.			
				~A	Worksurface Finish	Foundation Laminate			
				2A	Foundation Laminate	Mercurial Walnut			
				6	Edge Trim Style	Straight Trim			
				4A	Edge Trim Finish	Mercurial Walnut			
				3A	Gable, Modesty & Grommet Finish	Mercurial Walnut			
				~Found	Hardware Finish	Foundation Colors			
				6	Foundation Colors	Crisp Grey (Matte)			
		(1)	RCA	BWGG24	4	Semi-Supported Gable with Spacers -			
						Solid, 24"d			
				3A	Gable Finish	Mercurial Walnut			
				~Found	Hardware Finish	Foundation Colors			
				6	Foundation Colors	Crisp Grey (Matte)			
		(1)	RCA	BNSCP18	33028R	Metal Combo Pedestal, 18"d x 30" w x 28"h			
				~Found	Drawer Front Finish	Foundation Colors			
				6	Foundation Colors	Crisp Grey (Matte)			
				~Found	Case Finish	Foundation Colors			
				6	Foundation Colors	Crisp Grey (Matte)			
				9	Pull Style	Rectilinear			
				~Found	Pull Finish	Foundation Colors			
		-	-	6	Foundation Colors	Crisp Grey (Matte)			
				K	Key Style	Key Alike			
D 06 /ss	<b>.</b>			~	Counterweight Option	No Counterweight			

D-06 (cont.)

12640 - Desks

D-06 (cont.)

Size: Overall - 84" x 48"; Left End - 30"d.; Right End - 24"d.



Shown above: D-02 and D-05 Shown above: D-02 and D-06

Locations:				
	1E31	1	2W54	1
	1E50	1	2W82	1
	1E64	1	3E43	1
	1W39	1	3E47	1
	1W54	1	3E51	1
	2E19	1	3E55	1
	2E43	1	3E59	1
	2E47	1	3E69	1
	2E51	1	3E90C	1
	2E55	1	3W33	1
			3W54	1
	2E59	1	5W33	1
	2W39	1	5W39	1

12640 - D	esks					
Spec						
Item	Furniture					
No.	Selection	Qty	Desc	ription		
D-07	Desk "U"	5	As M	anufacture	d by Teknion	
	Unit with					
	Notched		Each	Desk to Co	nsist of Expansion Items:	
	Corner and	Qty	Cat.	Part #	Option Group	Part Description
	Sit/Stand	(1)	TCO	LVWR9ER2	2466	Livello Height Adjustable P-Shape
	"P" Shaped					Workstation Table, Extended Range
	Desk					Electric, 24"d x 66"w x 30"d Left
						Orientation, 30"d rounded end on the
						right, Top thickness 1-3/16"
				~A	Surface Finishes	Foundation Laminate
				2A	Foundation Laminate	Mercurial Walnut
				6	Edge Trim Style	Straight Trim
				4A	Edge Trim Colors	Mercurial Walnut
				~Foundat	Base Finish	Foundation Colors
				6	Foundation Colors	Crisp Grey (Matte)
				NN	Data / Electrical	None
				D	Switch	Display with Up/Down Memory
				E	Wire Management	E-Chain
		(1)	RCA	BBWAMM	IAR6624	Glass Markerboard - Magnetic - Wall
						Panel, From Accessory Rail, 66"h x
						24"w (All Thick)
				K7	Glass Finish	Very White
		(1)	RCA	BLAO		USB/Data Faceplate Kit
				YN	Finish	Platinum Grey Coordinate

D-07 Desk "U" Unit with Notched Corner etc. (cont.)

(1) RCA BLUSB144

ΥN

(1) RCA BWGLMS24

~S

3A

Κ7

(1) RCA BBWAMMOR5148

Finish

Gable Finish

Glass Finish

Source Laminate

Dual USB Charging Outlet Platinum Grey Coordinate

(1-3/16")

Very White

Source Laminate

Mercurial Walnut

Semi-Supported Leg - Solid, 29"h, 24"d

Glass Markerboard - Magnetic - Wall Panel for Overhead, From Accessory

Rail, 51"h x 48"w (All Thick)

12640 - Desks

D-07 Desk "U" Unit with Notched Corner etc. (cont.)

## Each Desk to Consist of:

Qty		Part #	Option Group	Part Description
(1)	RCA	BMWPAR	5624NN	Wall Panel - With Rail, 66"h, 24"w, No
				Power/Data (1-3/16")
		~S	Panel Finish	Source Laminate
		3A	Source Laminate	Mercurial Walnut
		~Found	Top and Accessory Rail	F Foundation Colors
		6	Foundation Colors	Crisp Grey (Matte)
(1)	RCA	BMWPOSE	R6648OC	Wall Panel Std Overhd - Std Desk - With
				Rail, 66"h x 48"w, Center Power/Data
				(Over Pri.) (1-3/16")
		~S	Panel Finish	Source Laminate
		3A	Source Laminate	Mercurial Walnut
		~Found	Accessory Rail Finish	Foundation Colors
		6	Foundation Colors	Crisp Grey (Matte)
	DC A	BMRWL24	CON	Postangular Worksumfood 24"d v 60"u
(1)	KCA	BIVIK VV LZ4	OUN	Rectangular Worksurface, 24"d x 60"w,
		F	Cupport Loft Cido	No Grommet (1-3/16") Flush Plate
			Support Left Side	
		E	Support Right Side	Semi-Supported Leg (Not Included)
		~A	Worksurface Finish	Foundation Laminate
		2A	Foundation Laminate	Mercurial Walnut
		6	Edge Trim Style	Straight Trim
		4A	Edge Trim Finish	Mercurial Walnut
(1)	RCA	BOCLB164	815	Overhead Cabinet - Solid Hinged Doors,
` '				16"d x 48"w x 15"h, Wall Panel
				Mounted
		~S	Door Front Finish	Source Laminate
		3A	Source Laminate Front	Mercurial Walnut
		4A	Edge Trim Finish	Mercurial Walnut
		~SrcLam	Case Finish	Source Case for Source Front
		3A	Source Laminate	Mercurial Walnut
		~Coordnt	Shelf Finish	Coordinate Colors
		Q9	Coordinate Colors	Mercurial Walnut Coordinate
		K	Key Style	Key Alike
(1)	RCA	BLED36		Linear LED Light, 36"w
		0	Light Option	Standard
		S	Mounting Option	Standard
		0	Optional Features	Light Only
		Α	Country of Installation	United States or Canada
		AC	Finish	Clear Anodized

D-07 Desk "U" Unit with Notched Corner etc. (cont.)

12640 - Desks

D-07 Desk "U" Unit with Notched Corner etc. (cont.)

Each Desk to Consist of:

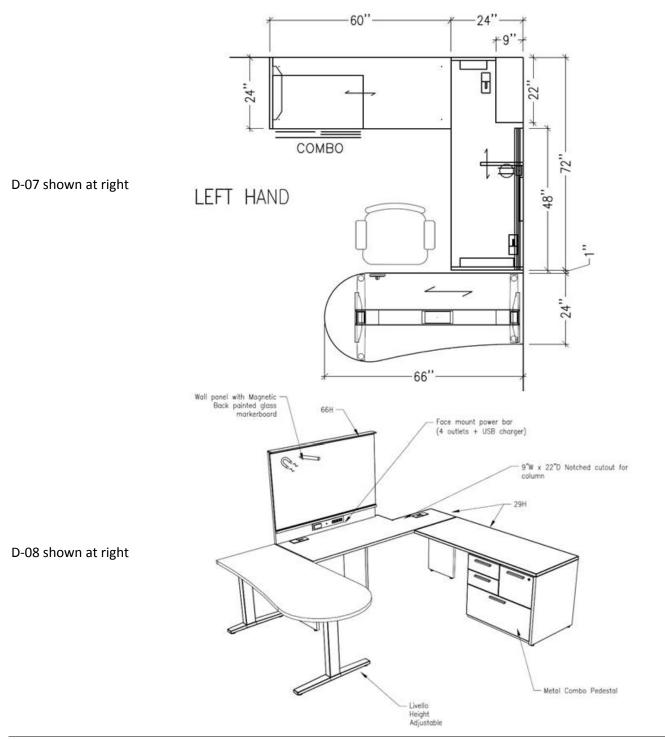
Qty	Cat.	Part #	Option Group	Part Description
(1)	RCA	BMMSDH	24072B	Secondary Desk - High, 24"d x 072"w,
				Both Ends - Rectangular (1-3/16") - Left
				end to have 9"d x 22"w notched cut
				out for column access with finished
				edges
		~A	Worksurface Finish	Foundation Laminate
		2A	Foundation Laminate	Mercurial Walnut
		6	Edge Trim Style	Straight Trim
		4A	Edge Trim Finish	Mercurial Walnut
		~S	Gable Finish	Source Laminate
		3A	Source Laminate	Mercurial Walnut
		В	Grommet Finish	Soft Gris (Matte)
(1)	RCA	BNSCP18	3028L	Metal Combo Pedestal, 18"d x 30" w x 28"h
		~Found	Drawer Front Finish	Foundation Colors
		6	Foundation Colors	Crisp Grey (Matte)
		~Found	Case Finish	Foundation Colors
		6	Foundation Colors	Crisp Grey (Matte)
		9	Pull Style	Rectilinear
		~Found	Pull Finish	Foundation Colors
		6	Foundation Colors	Crisp Grey (Matte)
		K	Key Style	Key Alike
		~	Counterweight Option	No Counterweight

Size: Overall - 66" x 48"; Left End - 24"d.

D-07 Desk "U" Unit with Notched Corner etc. (cont.)

12640 - Desks

D-07 Desk "U" Unit with Notched Corner etc. (cont.)



Locations:

 3W51
 1
 5W51
 1

 3W55
 1
 5W55
 1

 4W40
 1

12640 - D	Desks					
Spec						
Item	Furniture					
No.	Selection	Qty	Desc	ription		
D-08	Desk "U"	10	As M	anufacture	d by Teknion	
	Unit with					
	Notched		Each	Desk to Co	nsist of Expansion Items:	
	Corner and	Qty	Cat.	Part #	<b>Option Group</b>	Part Description
	Sit/Stand	(1)	TCO	LVWR9EL2	2466	Livello Height Adjustable P-Shape
	"P" Shaped	` ,				Workstation Table, Extended Range
	Desk					Elec, 24"d x 66"w x 30"d Right
						Orientation, 30"d rounded end on the
						left, Top thickness 1-3/16"
				~A	Surface Finishes	Foundation Laminate
				2A	Foundation Laminate	Mercurial Walnut
				6	Edge Trim Style	Straight Trim
				4A	Edge Trim Colors	Mercurial Walnut
				~Foundat		Foundation Colors
				6	Foundation Colors	Crisp Grey (Matte)
				NN	Data / Electrical	None
				D	Switch	Display with Up/Down Memory
				E	Wire Management	E-Chain
		(1)	RCA	BBWAMN	1AR6624	Glass Markerboard - Magnetic - Wall
						Panel, From Accessory Rail, 66"h x
						24"w (All Thick)
				K7	Glass Finish	Very White
		(1)	RCA	BLAO		USB/Data Faceplate Kit
				YN	Finish	Platinum Grey Coordinate
		(1)	RCA	BLUSB144		Dual USB Charging Outlet
				YN	Finish	Platinum Grey Coordinate
		(1)				Semi-Supported Leg - Solid, 29"h, 24"d
			RCA	BWGLMS2	24	(1-3/16")
				~S	Gable Finish	Source Laminate
				3A	Source Laminate	Mercurial Walnut
		(1)	RCA	BBWAMN	IOR5148	Glass Markerboard - Magnetic - Wall
						Panel for Overhead, From Accessory
						Rail, 51"h x 48"w (All Thick)
				K7	Glass Finish	Very White

D-08 Desk "U" Unit with Notched Corner etc. (cont.)

12640 - Desks

D-08 Desk "U" Unit with Notched Corner etc. (cont.)

## Each Desk to Consist of:

	Lacii	Desk to Co	113131 01.	
Qty	Cat.	Part #	Option Group	Part Description
(1)	RCA	BMWPAR	5624NN	Wall Panel - With Rail, 66"h, 24"w, No
				Power/Data (1-3/16")
		~S	Panel Finish	Source Laminate
		3A	Source Laminate	Mercurial Walnut
		~Found	Top and Accessory Rail	F Foundation Colors
		6	Foundation Colors	Crisp Grey (Matte)
(1)	RCA	BMWPOSI	R6648OC	Wall Panel Std Overhd - Std Desk - With Rail, 66"h x 48"w, Center Power/Data (Over Pri.) (1-3/16")
		~S	Panel Finish	Source Laminate
		3A	Source Laminate	Mercurial Walnut
		~Found	Accessory Rail Finish	Foundation Colors
		6	Foundation Colors	Crisp Grey (Matte)
(1)	RCA	BMRWL24	.60N	Rectangular Worksurface, 24"d x 60"w No Grommet (1-3/16")
		F	Support Left Side	Flush Plate
		E	Support Right Side	Semi-Supported Leg (Not Included)
		~A	Worksurface Finish	Foundation Laminate
		2A	Foundation Laminate	Mercurial Walnut
		6	Edge Trim Style	Straight Trim
		4A	Edge Trim Finish	Mercurial Walnut
(1)	RCA	BOCLB164	815	Overhead Cabinet - Solid Hinged Doors 16"d x 48"w x 15"h, Wall Panel Mounted
		~S	Door Front Finish	Source Laminate
		3A	Source Laminate Front	Mercurial Walnut
		4A	Edge Trim Finish	Mercurial Walnut
		~SrcLam	Case Finish	Source Case for Source Front
		3A	Source Laminate	Mercurial Walnut
		~Coordnt	Shelf Finish	Coordinate Colors
		Q9	Coordinate Colors	Mercurial Walnut Coordinate
		K	Key Style	Key Alike

D-08 Desk "U" Unit with Notched Corner etc. (cont.)

12640 - Desks

D-08 Desk "U" Unit with Notched Corner etc. (cont.)

Each Desk to Consist of:

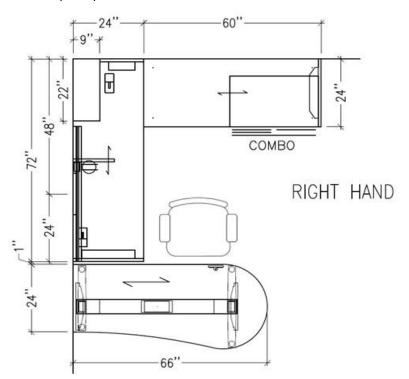
	Lacii	Desk to Co	113131 01.	
Qty	Cat.	Part #	Option Group	Part Description
(1)	RCA	BLED36		Linear LED Light, 36"w
		0	Light Option	Standard
		S	Mounting Option	Standard
		0	Optional Features	Light Only
		Α	Country of Installation	United States or Canada
		AC	Finish	Clear Anodized
(1)	RCA	BMMSDH:	24072B	Secondary Desk - High, 24"d x 072"w,
				Both Ends - Rectangular (1-3/16") -
				Right end to have 9"d x 22"w notched
				cut out for column access with finished
				edges
		~A	Worksurface Finish	Foundation Laminate
		2A	Foundation Laminate	Mercurial Walnut
		6	Edge Trim Style	Straight Trim
		4A	Edge Trim Finish	Mercurial Walnut
		~S	Gable Finish	Source Laminate
		3A	Source Laminate	Mercurial Walnut
		В	Grommet Finish	Soft Gris (Matte)
(1)	RCA	BNSCP183	3028R	Metal Combo Pedestal, 18"d x 30" w x 28"h
		~Found	Drawer Front Finish	Foundation Colors
		6	Foundation Colors	Crisp Grey (Matte)
		~Found	Case Finish	Foundation Colors
		6	Foundation Colors	Crisp Grey (Matte)
		9	Pull Style	Rectilinear
		~Found	Pull Finish	Foundation Colors
		6	Foundation Colors	Crisp Grey (Matte)
		K	Key Style	Key Alike
		~	Counterweight Option	No Counterweight

Size - Overall - 66" x 48"; Right End - 24"d.

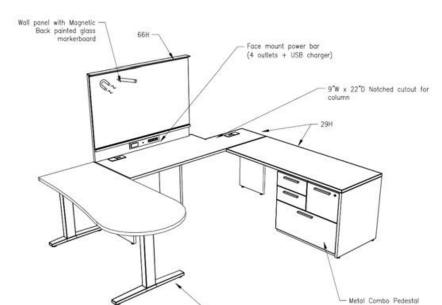
D-08 Desk "U" Unit with Notched Corner etc. (cont.)

12640 - Desks

D-08 Desk "U" Unit with Notched Corner etc. (cont.)



D-08 shown at right



D-08 shown at right

# Locations:

3W45	1	5W57	1
3W49	1	5W61	1
4W38	1	5W82	1
5W49	1	GW49	1
5W53	1	GW53	1

12	640	) - D	esks
14	040	, - L	ヒントン

Spec Item

No.

D-09

Furniture								
Selection	Qty	Desc	Description					
"U" Shaped	7	As M	As Manufactured by Teknion					
Unit - Left Hand with		Each Desk to Consist of Expansion Items:						
Overhead	Qty	Cat.	Part #	Option Group	Part Description			
Bin	(1)	RCA	BBWAMM	IAR6648	Glass Markerboard - Magnetic - Wall			
	(±)	11071		7 (1100 10	Panel, From Accessory Rail, 66"h x			
					48"w (All Thick)			
			K7	Glass Finish	Very White			
			107	Glass Fillish	very write			
	(1)	RCA	BLAO		USB/Data Faceplate Kit			
			YN	Finish	Platinum Grey Coordinate			
	(1)	RCA	BLUSB144		Dual USB Charging Outlet			
	. ,		YN	Finish	Platinum Grey Coordinate			
	(1)	RCA	RCA BWGLMS24		Semi-Supported Leg - Solid, 29"h, 24"d			
	` ,				(1-3/16")			
			~S	Gable Finish	Source Laminate			
			3A	Source Laminate	Mercurial Walnut			
	(1)	RCA	BBWAMMOR5148		Glass Markerboard - Magnetic - Wall			
					Panel for Overhead, From Accessory			
					Rail, 51"h x 48"w (All Thick)			
			K7	Glass Finish	Very White			
	(1)	RCA	BMRWC24	160N				
					Cross Grain Rectangular Worksurface,			
					24"d x 60"w, No Grommet (1-3/16")			
			E	Support Left Side	Semi-Supported Leg (Not Included)			
			F	Support Right Side	Flush Plate			
			~A	Worksurface Finish	Foundation Laminate			
			2A	Foundation Laminate	Mercurial Walnut			
			6	Edge Trim Style	Straight Trim			
			4A	Edge Trim Finish	Mercurial Walnut			
			·	·				

D-09 (cont.)

12640 - Desks

D-09 (cont.)

			_		•
Fach.	Desk	ŧΛ	เกก	CICT	Ut.
Lacii	レしろに	w	CULI	JIJL	$\mathbf{v}_{\mathbf{i}}$

Qty	Cat.	Part #	Option Group	Part Description
(1)	RCA	BMWPAR	6648OC	Wall Panel - With Rail, 66"h, 48"w,
				Center Power/Data (Over Pri.) (1-
				3/16")
		~S	Panel Finish	Source Laminate
		3A	Source Laminate	Mercurial Walnut
		~Found	Top and Accessory Rail	F Foundation Colors
		6	Foundation Colors	Crisp Grey (Matte)
(1)	DCA	BMWPOS	DCC 40NN	Wall Panel Std Overhd - Std Desk -
(1)	KCA	DIVIVVPUS	N0040ININ	With Rail, 66"h x 48"w, No
				Power/Data (1-3/16")
		~S	Panel Finish	Source Laminate
		3A	Source Laminate	Mercurial Walnut
		~Found	Accessory Rail Finish	Foundation Colors
		6	Foundation Colors	Crisp Grey (Matte)
		0	Touridation Colors	crisp drey (watte)
(1)	RCA	BMMSDH	2496B	Secondary Desk - Standard Desk
				Height, 24"d x 96"w, Both Ends
				grommets - Centered Half Gable -
				Rectangular (1-3/16")
		~A	Worksurface Finish	Foundation Laminate
		2A	Foundation Laminate	Mercurial Walnut
		6	Edge Trim Style	Straight Trim
		4A	Edge Trim Finish	Mercurial Walnut
		~S	Gable Finish	Source Laminate
		3A	Source Laminate	Mercurial Walnut
		7	Grommet Finish	Platinum (Satin)
(1)	RCA	BLED36		Linear LED Light, 36"w
1-1		0	Light Option	Standard
		S	Mounting Option	Standard
		0	Optional Features	Light Only
		A	Country of Installation	United States or Canada
		$\overline{}$		

D-09 (cont.)

12640 - Desks

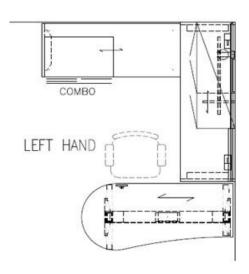
D-09 (cont.)

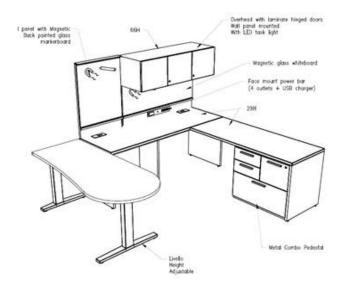
	Lacii Desk to Collsist of.					
Qty	Cat.	Part #	Option Group	Part Description		
(1)	RCA	BOCLB164	815	Overhead Cabinet - Solid Hinged Doors, 16"d x 48"w x 15"h, Wall Panel Mounted		
		<b>~</b> S	Door Front Finish	Source Laminate		
		3A	Source Laminate Front	Mercurial Walnut		
		4A	Edge Trim Finish	Mercurial Walnut		
		~SrcLam	Case Finish	Source Case for Source Front		
		3A	Source Laminate	Mercurial Walnut		
		~Coordnt	Shelf Finish	Coordinate Colors		
		Q9	Coordinate Colors	Mercurial Walnut Coordinate		
		K	Key Style	Key Alike		
(1)	RCA	BNSCP183	028L	Metal Combo Pedestal, 18"d x 30" w x 28"h		
		~Found	Drawer Front Finish	Foundation Colors		
		6	Foundation Colors	Crisp Grey (Matte)		
		~Found	Case Finish	Foundation Colors		
		6	Foundation Colors	Crisp Grey (Matte)		
		9	Pull Style	Rectilinear		
		~Found	Pull Finish	Foundation Colors		
		6	Foundation Colors	Crisp Grey (Matte)		
		K	Key Style	Key Alike		
		~	Counterweight Option	No Counterweight		
(1)	TCO	LVWR9ER2	2466	Livello Height Adjustable P-Shape Workstation Table, Extended Range Electric, 24"d x 66"w x 30"d Left Orientation, 30"d rounded end on the right, Top thickness 1-3/16"		
		~A	Surface Finishes	Foundation Laminate		
		2A	Foundation Laminate	Mercurial Walnut		
		6	Edge Trim Style	Straight Trim		
		4A	Edge Trim Colors	Mercurial Walnut		
		~Foundat	Base Finish	Foundation Colors		
		6	Foundation Colors	Crisp Grey (Matte)		
		NN	Data / Electrical	None		
		D	Switch	Display with Up/Down Memory		
		E	Wire Management	E-Chain		

D-09 (cont.)

## 12640 - Desks

D-09 (cont.)





Shown above: D-09

See D-10 Spec Sheet for Dimensions

Shown above: D-10

## Locations:

2E20	1	5E12	1
2E78	1	5W54	1
4W36	1	5W58	1
<b>/</b> 1/1/30	1		

12	640	) - D	esks
14	040	, - L	כאכסי

Spec Item

No.

D-10

Furniture					
Selection	Qty	Desc	ription		
"U" Shaped	7			red by Teknion	
Unit - Right Hand with		Each	Desk to C	Consist of Expansion Item	ns:
Overhead	Qty	Cat.	Part #	Option Group	Part Description
Bin	(1)	RCA	BBWAM	IMAR6648	Glass Markerboard - Magnetic - Wall Panel, From Accessory Rail, 66"h x 48"w (All Thick)
			K7	Glass Finish	Very White
	(1)	RCA	BLAO		USB/Data Faceplate Kit
			YN	Finish	Platinum Grey Coordinate
	(1)	RCA	BLUSB14	44	Dual USB Charging Outlet
			YN	Finish	Platinum Grey Coordinate
	(1)	RCA	BWGLM	S24	Semi-Supported Leg - Solid, 29"h, 24"d (1-3/16")
			~S	Gable Finish	Source Laminate
			3A	Source Laminate	Mercurial Walnut
	(4)				
	(1)	RCA	BBWAM	IMOR5148	Glass Markerboard - Magnetic - Wall Panel for Overhead, From Accessory Rail,
			K7	Glass Finish	51"h x 48"w (All Thick)  Very White
			K7	Glass Fillisti	very writte
	/1\	DCA	BMRWC	2460N	Cross Grain Rectangular Worksurface, 24"d x 60"w, No Grommet (1-3/16")
	(1)	NCA	_	Support Left Side	Flush Plate
			E	Support Right Side	Semi-Supported Leg (Not Included)
			~A	Worksurface Finish	Foundation Laminate
			2A	Foundation Laminate	Mercurial Walnut
			6	Edge Trim Style	Straight Trim
			4A	Edge Trim Finish	Mercurial Walnut
			7/1	Luge Hilli Hilligh	Wichest Walliat
nt.)					

D-10 (cont.)

12640 - Desks

D-10 (cont.)

	Each	Desk to C	consist of:	
Qty	Cat.	Part #	<b>Option Group</b>	Part Description
(1)	RCA	BMWPAR6648OC		Wall Panel - With Rail, 66"h, 48"w,
				Center Power/Data (Over Pri.) (1-3/16")
		~S	Panel Finish	Source Laminate
		3A	Source Laminate	Mercurial Walnut
		~Found	Top and Accessory Rail	F Foundation Colors
		6	Foundation Colors	Crisp Grey (Matte)
(1)	RCA	BMWPO	SR6648NN	Wall Panel Std Overhd - Std Desk - With
` '				Rail, 66"h x 48"w, No Power/Data (1-
				3/16")
		~S	Panel Finish	Source Laminate
		3A	Source Laminate	Mercurial Walnut
		~Found	Accessory Rail Finish	Foundation Colors
		6	Foundation Colors	Crisp Grey (Matte)
(1)	DCA	DNANACD	113.40CD	Sacandamy Dock Standard Dock Hoight
(1)	NCA	BMMSD	H2430B	Secondary Desk - Standard Desk Height,
				24"d x 96"w, Both Ends grommets -
				Centered Half Gable - Rectangular (1-3/16")
		~A	Worksurface Finish	Foundation Laminate
		2A	Foundation Laminate	Mercurial Walnut
		6	Edge Trim Style	Straight Trim
		4A	Edge Trim Finish	Mercurial Walnut
		~S	Gable Finish	Source Laminate
		3A	Source Laminate	Mercurial Walnut
		7	Grommet Finish	Platinum (Satin)
(1)	RCA	BLED36		Linear LED Light, 36"w
` '		0	Light Option	Standard
		S	Mounting Option	Standard
		0	Optional Features	Light Only
		A	Country of Installation	United States or Canada
		AC	Finish	Clear Anodized

D-10 (cont.)

~S

Printed: 4/14/2017

12640 - Desks

D-10 (cont.)

Each	Each Desk to Consist of:				
Cat.	Part #	Option Group	Part Description		

Qty	Cat.	Part #	Option Group	Part Description
(1)	RCA	BOCLB16	54815	Overhead Cabinet - Solid Hinged Doors,
				16"d x 48"w x 15"h, Wall Panel Mounted

Source Laminate

**Door Front Finish** 

	3A	Source Laminate Front	Mercurial Walnut
	4A	Edge Trim Finish	Mercurial Walnut
	~SrcLam	Case Finish	Source Case for Source Front
	3A	Source Laminate	Mercurial Walnut
	~Coordn	tShelf Finish	Coordinate Colors
	Q9	Coordinate Colors	Mercurial Walnut Coordinate
	K	Key Style	Key Alike
(1) RCA	BNSCP18	33028R	Metal Combo Pedestal, 18"d x 30" w x
			28"h
	~Found	Drawer Front Finish	Foundation Colors
	6	Foundation Colors	Crisp Grey (Matte)
	~Found	Case Finish	Foundation Colors
	6	Foundation Colors	Crisp Grey (Matte)
	9	Pull Style	Rectilinear
	~Found	Pull Finish	Foundation Colors
	6	Foundation Colors	Crisp Grey (Matte)
	K	Key Style	Key Alike

(1) TCO	LVWR9E	L2466	Livello Height Adjustable P-Shape
			Workstation Table, Extended Range
			Electric, 24"d x 66"w x 30"d Right
			Orientation, 30"d rounded end on the
			left, Top thickness 1-3/16"
	~A	Surface Finishes	Foundation Laminate
	2A	Foundation Laminate	Mercurial Walnut
	6	Edge Trim Style	Straight Trim
	4A	Edge Trim Colors	Mercurial Walnut
	~Founda	nt Base Finish	Foundation Colors
	6	Foundation Colors	Crisp Grey (Matte)
·	NN	Data / Electrical	None
	D	Switch	Display with Up/Down Memory

E-Chain

Wire Management

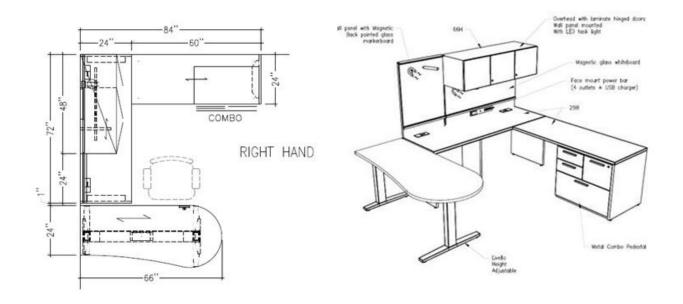
Counterweight Option No Counterweight

D-10 (cont.)

Ε

12640 - Desks

D-10 (cont.)



Shown above: D-10 Shown above: D-10

## Locations:

2E28	1	5W56	1
4W35	1	GE27	1
4W37	1	GW37	1
5E10	1		

Printed: April 25, 2017

12640 - Desks

Spec			
Item	Furniture		
No.	Selection	Qty	Description

D-11 Desk, Corner Unit 1 As Manufactured by Teknion

Each Desk to Consist of Expansion Items:

Qty	Part #	Part Description
(1)	BMCD92448R	Corner Desk Top with Curved Edge Front
(2)	CTCLSB240	C-Leg, Slender, Fixed Height, 24"d., Two Levelers Each
(1)	CTPLB0	Post Leg, Fixed Height, Leveler

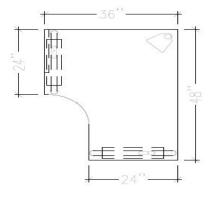
Size: Overall - 48"w. x 36"d. x 29"h. Top Thickness - 1-3/16"

Finishes: Top - Foundation Laminate Mercurial Walnut #2A

Straight Edge Style - #6

Edge Trim Finish - Mercurial Walnut #4A

Legs - Crisp Grey (Matte) #6





Locations:

3E12

1

Printed: April 25, 2017

12640 - Desks

	_	
No.	Selection	Qty Description
Item	Furniture	
Spec		

D-12 Desk, Corner Unit 1 As Manufactured by Teknion

Each Desk to Consist of Expansion Items:

Qty Part#	Part Description
(1) BMCD92448L	Corner Desk Top with Curved Edge Front
(2) CTCLSB240	C-Leg, Slender, Fixed Height, 24"d., Two Levelers Each
(1) CTPLB0	Post Leg, Fixed Height, Leveler

Size: Overall - 48"w. x 36"d. x 29"h.

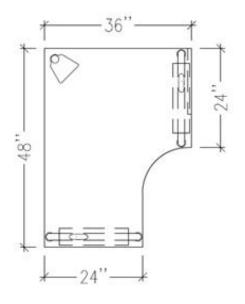
Top Thickness - 1-3/16"

Finishes: Top - Foundation Laminate Mercurial Walnut #2A

Straight Edge Style - #6

Edge Trim Finish - Mercurial Walnut #4A

Legs - Crisp Grey (Matte) #6





Locations:

3E12

1

Spec		
Item	Furniture	
No.	Selection	Qty Description

Left

12640 - Desks

D-13 Straight 16 As Manufactured by Teknion

Surface with
(2) Peds on \_\_\_\_\_ Each Desk to Consist of Expansion Item

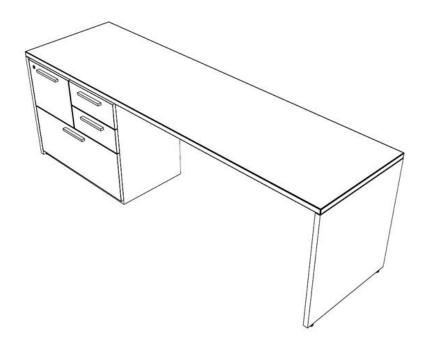
	Each	Desk to C	Consist of Expansion Item	s:
Qty	Cat.	Part #	Option Group	Part Description
(2)	RCA	BWGLM	S24	Semi-Supported Leg - Solid, 29"h, 24"d (1-3/16")
		~S	Gable Finish	Source Laminate
		3A	Source Laminate	Mercurial Walnut
(1)	RCA	BMRWL	2484N	Rectangular Worksurface, 24"d x 84"w, No Grommet (1-3/16")
		Е	Support Left Side	Semi-Supported Leg (Not Included)
		W	Support Right Side	Frame Leg (Not Included)
		~A	Worksurface Finish	Foundation Laminate
		2A	Foundation Laminate	Mercurial Walnut
		6	Edge Trim Style	Straight Trim
		4A	Edge Trim Finish	Mercurial Walnut
(1)	RCA	BNSCP18	33028L	Metal Combo Pedestal, 18"d x 30" w x 28"h
		~Found	Drawer Front Finish	Foundation Colors
		6	Foundation Colors	Crisp Grey (Matte)
		~Found	Case Finish	Foundation Colors
		6	Foundation Colors	Crisp Grey (Matte)
		9	Pull Style	Rectilinear
		~Found	Pull Finish	Foundation Colors
		6	Foundation Colors	Crisp Grey (Matte)
		K	Key Style	Key Alike
		~	Counterweight Option	No Counterweight

D-13 Straight Surface with (2) Peds on Left (cont.)

12640 - Desks

D-13 Straight Surface with (2) Peds on Left (cont.)

Size: Overall - (24" x 84")



Location	ns:				
	1W38	1	2W84	1	
	1W42	1	2W90	1	
	1W50	1	3E90A	1	
	1W56	1	3W42	1	
	2E70	1	3W56	1	
	2W34	1	4E50	1	
	2W40	1	4E58	1	
	2\\\/58	1	1E48	1	

12640 - Desks

12640 - [	Desks					
Spec						
Item	Furniture					
No.	Selection	Qty	Desc	ription		
D-14	Straight	17	As Ma	anufactur	ed by Teknion	
	Surface with					
	(2) Peds on		Each	Desk to C	consist of Expansion Item	S:
	Right	Qty	Cat.	Part #	Option Group	Part Description
		(2)	RCA	BWGLM	S24	Semi-Supported Leg - Solid, 29"h, 24"d
						(1-3/16")
				~S	Gable Finish	Source Laminate
				3A	Source Laminate	Mercurial Walnut
		(1)	RCA	BMRWL	2484N	Rectangular Worksurface, 24"d x 84"w,
						No Grommet (1-3/16")
				E	Support Left Side	Semi-Supported Leg (Not Included)
				W	Support Right Side	Frame Leg (Not Included)
				~A	Worksurface Finish	Foundation Laminate
				2A	Foundation Laminate	Mercurial Walnut
				6	Edge Trim Style	Straight Trim
				4A	Edge Trim Finish	Mercurial Walnut
		(1)	RCA	BNSCP18	33028R	Metal Combo Pedestal, 18"d x 30" w x
						28"h
				~Found	Drawer Front Finish	Foundation Colors
				6	Foundation Colors	Crisp Grey (Matte)
				~Found	Case Finish	Foundation Colors
				6	Foundation Colors	Crisp Grey (Matte)
				9	Pull Style	Rectilinear
				~Found	Pull Finish	Foundation Colors
				6	Foundation Colors	Crisp Grey (Matte)

Key Style

Κ

Key Alike

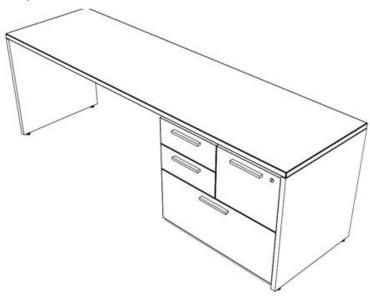
Counterweight Option No Counterweight

D-14 (cont.)

12640 - Desks

D-14 (cont.)

Size: Overall - (24" x 84")



Locations:								
1E58	1	2W301						
1E63	1	2W321						
		2W421						
1W40	1	2W501						
1W58	1							
2E27	1	3E80C 1						
2E56	1	4E48 1						
2E68	1	4E56 1						
2E69	1	4W581						
2E71	1							

12640	- Desks
-------	---------

Spec						
Item	Furniture	٠.	_			
No.	Selection			ription		
D-15	"L" Shaped	1	As M	anufactui	red by Teknion	
	Unit		Each	Dock to C	Consist of Expansion Item	ne:
	Without		Lacii	Desk to C	consist of Expansion item	15.
Bins		Qty	Cat.	Part #	Option Group	Part Description
		(2)	RCA	BWGLM	S24	Semi-Supported Leg - Solid, 29"h, 24"d (1-3/16")
				~S	Gable Finish	Source Laminate
				3A	Source Laminate	Mercurial Walnut
		(1)	RCA	BMRWL	2472N	Rectangular Worksurface, 24"d x 72"w,
						No Grommet (1-3/16")
				E	Support Left Side	Semi-Supported Leg (Not Included)
				W	Support Right Side	Frame Leg (Not Included)
				~A Worksurface Finish		Foundation Laminate
				2A	Foundation Laminate	Mercurial Walnut
				6	Edge Trim Style	Straight Trim
				4A	Edge Trim Finish	Mercurial Walnut
		(1)	RCA	BMEC92	4244884L	Extended Corner Desk - Full Gable, Wall
						Access Modesty, 24" dA x 24" dB x 48"
						wA x 84"wB (1-3/16")
				2A	Worksurface Finish	Mercurial Walnut
				6	Edge Trim Style	Straight Trim
				4A	Edge Trim Finish	Mercurial Walnut
				3A	Gable and Modesty	Mercurial Walnut
					Panel Finish	
				~Found	Hardware Finish	Foundation Colors
				6	Foundation Colors	Crisp Grey (Matte)

D-15 (cont.)

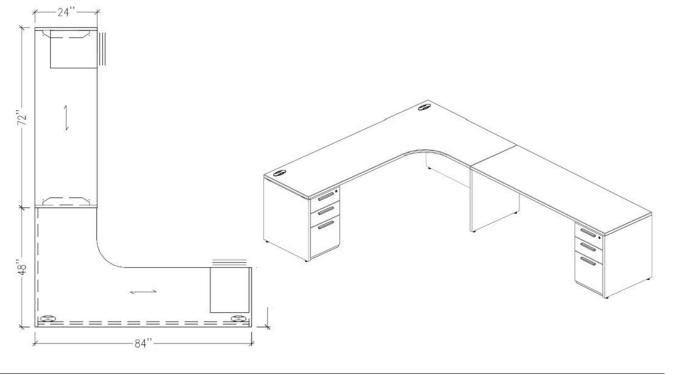
12640 - Desks

D-15 (cont.)

				•
⊢ a c n	IDCL	ŧΛ	Consist	· 01:
Lacii	DESK	w	CULISIS	. ບາ

Qty Cat.	Part #	<b>Option Group</b>	Part Description
(2) RCQ	BNSPS18	3286612	Metal Pedestal, Stationary, 18"d x 28"h,
			Box, Box, File
	~Found	Drawer Front Finish	Foundation Colors
	6	Foundation Colors	Crisp Grey (Matte)
	~Found	Case Finish	Foundation Colors
	6	Foundation Colors	Crisp Grey (Matte)
	9	Pull Style	Rectilinear
	~Found	Pull Finish	Foundation Colors
	6	Foundation Colors	Crisp Grey (Matte)
	K	Key Style	Key Alike
	~	Counterweight Option	No Counterweight
			Subtotal

Overall Size: 84"x 24" and 24" x 60"



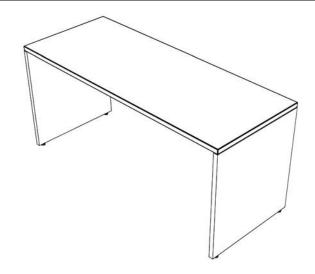
Locations:

3W50

12640 - Desks

Spec			
Item	Furniture		
No.	Selection	Qty	Description
D-16	Shell	2	As Manufactured by Teknion
	(60" x 24")		

Each Desk to Consist of Expansion Items:						
Part Description						
d, 29"h, 24"d						
24"d x 60"w,						
Included)						
_						



Locations:

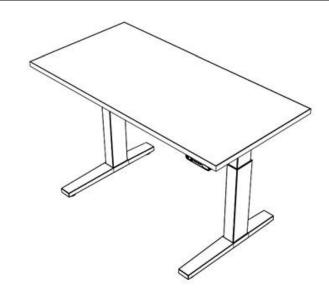
2E75 1 3E56 1

Printed: April 25, 2017

12640 - Desks

Spec			
Item	Furniture		
No.	Selection	Qty	Description
D-17	Sit / Stand	11	As Manufactured by Teknion
	Desk		
	//O" v 2/"\		Each Desk to Consist of Expansion Items:

Qty Cat.	Part #	Option Group	Part Description
(1) TCO	LVWR1>	(R2448	Livello Height Adjustable
			Workstation Table, Counterbalance,
			Counterbalance LE, Right,
			48"w. x 24"d x 26" - 43"h.
	~A	Surface Finishes	Foundation Laminate
	2A	Foundation Laminate	Mercurial Walnut
	6	Edge Trim Style	Straight Trim
	4A	Edge Trim Colors	Mercurial Walnut
	~Founda	al Base Finish	Foundation Colors
	6	Foundation Colors	Crisp Grey (Matte)
	NN	Data / Electrical	None
	D	Switch	None
	E	Wire Management	E-Chain
·		·	



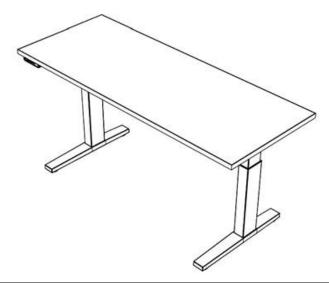
Locations:							
	1W25	1	GW42	1			
	GW36	3	GW47	1			
	GW38	1	GW48	3			
	GW40	1					

Printed: April 25, 2017

12640 - Desks

Spec			
Item	Furniture		
No.	Selection	Qty	Description
D-18	Sit / Stand	22	As Manufactured by Teknion
	Desk		
	(60" v 24")		Each Desk to Consist of Expansion Items:

Qty Cat.	Part #	Option Group	Part Description
(1) TCO	LVWR1	KR2460	Livello Height Adjustable
			Workstation Table, Counterbalance,
			Counterbalance LE, Right,
			60"w. x 24"d x 26" - 43"h.
	~A	Surface Finishes	Foundation Laminate
	2A	Foundation Laminate	Mercurial Walnut
	6	Edge Trim Style	Straight Trim
	4A	Edge Trim Colors	Mercurial Walnut
	~Founda	at Base Finish	Foundation Colors
	6	Foundation Colors	Crisp Grey (Matte)
	NN	Data / Electrical	None
	D	Switch	None
	E	Wire Management	E-Chain



Locations:						
GW29	3	GW44	3			
GW33	3	GW47	1			
GW38	2	GW51	3			
GW39	1	GW55	1			
GW40	2	GW57	1			
GW42	2					

12640 - Desks

Spec			
Item	Furniture		
No.	Selection	Qty	Description
D-19	Mobile Desk	2	As Manufactured by Teknion
	with CPU		
	Holder		Each Desk to Consist of Expansion Items:

(48" x 24")

Qty	Cat.	Part #	Option Group	Part Description
(4)	RET	CTPLB2		Post Leg, Fixed Height, Caster
		~Found	Foundation & Mica	Foundation Colors
			Colors	
		6	Foundation Colors	Crisp Grey (Matte)
(1)	TCO	YKCU1		TK CPU Holder, Fixed
		7	Paint Finish	Platinum (Satin)
(1)	RCA	BMRWL.	2448N	Rectangular Worksurface, 24"d x 48"w,
				No Grommet (1-3/16")
		E	Support Left Side	Semi-Supported Leg (Not Included)
		W	Support Right Side	Frame Leg (Not Included)
		~A	Worksurface Finish	Foundation Laminate
		2A	Foundation Laminate	Mercurial Walnut
		6	Edge Trim Style	Straight Trim
		4A	Edge Trim Finish	Mercurial Walnut



Locations:

GW15 2

12640 - Desks

Spec			
Item	Furniture		
No.	Selection	Qty	Description
D-20	Straight	1	As Manufactured by Teknion
	Surface with		
	(1) Ped		Each Desk to Consist of Expansion Items:
			Each Desk to Consist of Expansion Items:

Qty	Cat.	Part #	Option Group	Part Description
(1)	RCA	BMRWL	2472N	Rectangular Worksurface, 24"d x 72"w,
				No Grommet (1-3/16")
		E	Support Left Side	Semi-Supported Leg (Not Included)
		W	Support Right Side	Frame Leg (Not Included)
		~A	Worksurface Finish	Foundation Laminate
		2A	Foundation Laminate	Mercurial Walnut
		6	Edge Trim Style	Straight Trim
		4A	Edge Trim Finish	Mercurial Walnut
(2) RCA		BWGLM	S24	Semi-Supported Leg - Solid, 29"h, 24"d (1-3/16")
		~S	Gable Finish	Source Laminate
		3A	Source Laminate	Mercurial Walnut
(1)	RCQ	BNSPS18	3286612	Metal Pedestal, Stationary, 18"d x 28"h, Box, Box, File
		~Found	Drawer Front Finish	Foundation Colors
		6	Foundation Colors	Crisp Grey (Matte)
		~Found	Case Finish	Foundation Colors
		6	Foundation Colors	Crisp Grey (Matte)
		9	Pull Style	Rectilinear
		~Found	Pull Finish	Foundation Colors
		6	Foundation Colors	Crisp Grey (Matte)
		K	Key Style	Key Alike
		~	Counterweight Option	No Counterweight

Overall Size: 72" x 24"

D-20 (cont.)

12640 - Desks

D-20 (cont.)



Locations:

GW35

1

12	640	) - D	esks
14	040	, - L	כאכסי

Spec Item

No.

D-21

Furniture								
Selection	Qty	Desci	ription					
Standard	1	As M	As Manufactured by Teknion					
Desk with		Co ob	Fords Doubles Constituting Constitutions					
Ped on Right		Each Desk to Consist of Expansion Item		onsist of Expansion item	S:			
(60" x 30")	Qty	Cat.	Part #	Option Group	Part Description			
	(2)	RCA	BWGLM:	S24	Semi-Supported Leg - Solid, 29"h, 24"d			
					(1-3/16")			
-			~S	Gable Finish	Source Laminate			
-			3A	Source Laminate	Mercurial Walnut			
-								
-	(1)	RCA	BMRWL	2460N	Rectangular Worksurface, 24"d x 60"w,			
					No Grommet (1-3/16")			
			Е	Support Left Side	Semi-Supported Leg (Not Included)			
			W	Support Right Side	Frame Leg (Not Included)			
			~A	Worksurface Finish	Foundation Laminate			
			2A	Foundation Laminate	Mercurial Walnut			
			6	Edge Trim Style	Straight Trim			
			4A	Edge Trim Finish	Mercurial Walnut			
_								
	(1)	RCQ	BNSPS18	3286612	Metal Pedestal, Stationary, 18"d x 28"h,			
_					Box, Box, File			
_			~Found	Drawer Front Finish	Foundation Colors			
_			6	Foundation Colors	Crisp Grey (Matte)			
			~Found	Case Finish	Foundation Colors			
_			6	Foundation Colors	Crisp Grey (Matte)			
_			9	Pull Style	Rectilinear			
_			~Found	Pull Finish	Foundation Colors			
_			6	Foundation Colors	Crisp Grey (Matte)			
_			K	Key Style	Key Alike			
_			~	Counterweight Option	No Counterweight			
_								

D-21 (cont.)

12640 - Desks

D-21 (cont.)



Locations:

GW67

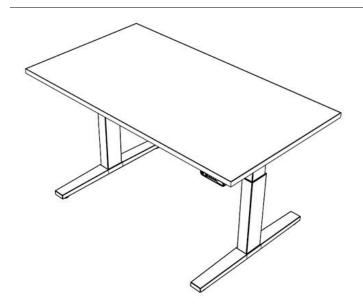
1

Printed: April 25, 2017

12640 - Desks

	Spec			
	Item	Furniture		
	No.	Selection	Qty	Description
_	D-22	Sit / Stand	14	As Manufactured by Teknion
		Desk		
		/E 4" v 20"\		Each Desk to Consist of Expansion Items:

Qty Cat.	Part #	Option Group	Part Description
(1) TCO	LVWR1	(R3054	Livello Height Adjustable
			Workstation Table, Counterbalance,
			Counterbalance LE, Right,
			54"w. x 30"d. x 26" - 43"h.
	~A	Surface Finishes	Foundation Laminate
	2A	Foundation Laminate	Mercurial Walnut
	6	Edge Trim Style	Straight Trim
	4A	Edge Trim Colors	Mercurial Walnut
	~Founda	al Base Finish	Foundation Colors
	6	Foundation Colors	Crisp Grey (Matte)
	NN	Data / Electrical	None
	D	Switch	None
	E	Wire Management	E-Chain



Locations:					
	5W30	2	5W42	2	
	5W34	2	5W44	2	
	5W36	2	GW89	2	
	5\\//\0	2			

12640 - Desks

	Spec			
	Item	Furniture		
	No.	Selection	Qty	Description
_	D-23	Sit / Stand	2	As Manufactured by Teknion
		Mobile Desk		
		//O" v 20"\		Each Desk to Consist of Expansion Items:

Qty Cat.	Part #	Option Group	Part Description
(1) TCO	LVWR9I	ER3048	Livello Height Adjustable Workstation
			Table on Casters, Extended Range
			Electric, Extended, Right, 30"d x 48"w x
			22" - 48"h
	~A	Surface Finishes	Foundation Laminate
	2A	Foundation Laminate	Mercurial Walnut
	6	Edge Trim Style	Straight Trim
	4A	Edge Trim Colors	Mercurial Walnut
	~Found	at Base Finish	Foundation Colors
	6	Foundation Colors	Crisp Grey (Matte)
	NN	Data / Electrical	None
	D	Switch	Display with Up/Down Memory
	N	Wire Management	None



Locations:

GW87

2

12640 - Desks

Spec				
Item	Furniture			
No.	Selection	Qty	Description	
D-24	Fixed Desk	3	As Manufactured by Teknion	
	with Single			
	Pedestal		Each Desk to Consist of Expansion Items:	

Qty	Cat.	Part #	<b>Option Group</b>	Part Description
(2)	RCA	BWGLM	S30	Semi-Supported Leg - Solid, 29"h, 30"d
				(1-3/16")
		~S	Gable Finish	Source Laminate
		3A	Source Laminate	Mercurial Walnut
(1)	RCA	BMRWL	3048N	Rectangular Worksurface, 30"d x 48"w,
				No Grommet (1-3/16")
		E	Support Left Side	Semi-Supported Leg (Not Included)
		W	Support Right Side	Frame Leg (Not Included)
		~A	Worksurface Finish	Foundation Laminate
		2A	Foundation Laminate	Mercurial Walnut
		6	Edge Trim Style	Straight Trim
		4A	Edge Trim Finish	Mercurial Walnut
(1)	RCQ	BNSPS18	3286612	Metal Pedestal, Stationary, 18"d x 28"h
				Box, Box, File
		~Found	Drawer Front Finish	Foundation Colors
		6	Foundation Colors	Crisp Grey (Matte)
		~Found	Case Finish	Foundation Colors
		6	Foundation Colors	Crisp Grey (Matte)
		9	Pull Style	Rectilinear
		~Found Pull Finish	Pull Finish	Foundation Colors
		6	Foundation Colors	Crisp Grey (Matte)
		K	Key Style	Key Alike
		~	Counterweight Option	No Counterweight

D-24 (cont.)

12640 - Desks

D-24 (cont.)



## Locations:

1W15	1
GW84	1
GW86	1

12640 - Desks

Spec			
Item	Furniture		
No.	Selection	Qty	Description
D-25	Straight	1	As Manufactured by Teknion
	Surface with		
	Pedestal		Each Desk to Consist of Expansion Items:

Qty	Cat.	Part #	Option Group	Part Description
(1)	RCA	вотмм	2160	Markerboard - Hutch Mounted,
				Magnetic Glass, 21"h x 60"w
		K7	Glass Finish	Very White
(2)	RCA	BWGLM	S24	Semi-Supported Leg - Solid, 29"h, 24"d
				(1-3/16")
		~S	Gable Finish	Source Laminate
		3A	Source Laminate	Mercurial Walnut
(1)	RCΛ	BMRWL	24600	Rectangular Worksurface, 24"d x 60"w,
(1)	NCA	DIVINVVL	2400C	Centered Grommet (1-3/16")
		E	Support Left Side	Semi-Supported Leg (Not Included)
		W	Support Right Side	Frame Leg (Not Included)
		~A	Worksurface Finish	Foundation Laminate
		2A	Foundation Laminate	Mercurial Walnut
		6	Edge Trim Style	Straight Trim
		4A	Edge Trim Finish	Mercurial Walnut
		3A	Grommet Finish	Mercurial Walnut
		<u> </u>	<u> </u>	e.ee.ee.ee
(1)	RCA	BMHCL1	.56037	Standard Hutch - Solid Hinged Doors,
				15"d x 60"w x 37"h (1-3/16")
		~A	Door Front Finish	Foundation Laminate
		2A	Foundation Laminate	Mercurial Walnut
		4A	Edge Trim Finish	Mercurial Walnut
		3A	Case Finish	Mercurial Walnut
		~Found	Shelf & Hardware	Foundation Colors
			Finish	
		6	Foundation Colors	Crisp Grey (Matte)
		K	Key Style	Key Alike

D-25 (cont.)

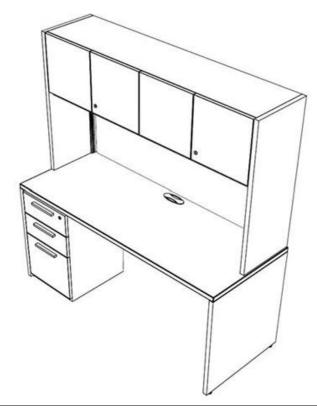
ding 101, Seattle, WA Printed: 4/14/2017

12640 - Desks

D-25 (cont.)

## Each Desk to Consist of:

Qty	Cat.	Part #	Option Group	Part Description
(1)	RCQ	BNSPS18	3286612	Metal Pedestal, Stationary, 18"d x 28"h,
				Box, Box, File
		~Found	Drawer Front Finish	Foundation Colors
		6	Foundation Colors	Crisp Grey (Matte)
		~Found	Case Finish	Foundation Colors
		6	Foundation Colors	Crisp Grey (Matte)
		9	Pull Style	Rectilinear
		~Found	Pull Finish	Foundation Colors
		6	Foundation Colors	Crisp Grey (Matte)
		K	Key Style	Key Alike
		~	Counterweight Option	No Counterweight



Locations:

1W21

1

**Furniture Specification** 

Printed: 4/14/2017

12640 - Desks

Spec

Item Furniture

No. Selection Qty Description

Work Benches, etc. n/a Lista - Lab Work Benches, Tables and Storage Cabinet Performance Requirements

#### Workbench:

- \* Workbench height is 30" (76 cm) or
- Heavy-duty 2" x 2" tubular legs include leveling glides.
- \* Load capacity for bench is 1,000 lbs. (454 kg) evenly distributed.

## **Workbench Base Options:**

- \* Leg Extenders -
- \* Allow nominal height adjustment of 6" on 2" increments.
- \* Extender for 30" high workbench allows extended heights of 32", 34" or 36" overall height.
- \* Caster Kit -
- \* Set of casters used to add mobility.
- \* Swivel stem casters are  $5" \times 1-1/4"$  and replace glides which come with stationary legs. Increases overall nominal height by 6".

## **Worksurfaces Options:**

- \* Standard Laminate Worksurface -
- \* Worksurface is constructed of 1 3/8" (3.5 cm) thick medium density particle board covered on top and all sides with non-glare matte finish plastic laminate.
- \* The front edge is contoured for comfort and chip resistance.
- \* The under side of the worksurface is sealed with a plastic tension sheet to prevent moisture absorption, warping and shedding.
- \* Static Dissipative Laminate Worksurface -
- \* Worksurface is the same as the standard laminate worksurface, but with non-glare matte finish plastic laminate that provides a controlled path to ground for the dissipation of static electricity.
- \* The worksurface is provided with a ground-ing kit that must be used to provide proper protection for components and personnel.
- \* Static dissipative value for the material is 10 6 10 9.
- \* Butcher Block Worksurface -
- \* Worksurface is 1 3/4" (4.5 cm) thick satin finish hardwood with bullnose front edge.
- \* Stainless steel, phenolic resin, ball transfer and other worksurfaces are also available.

## **Under Worksurface Options**

- \* Hanging Drawer
- \* Steel drawer mounts under worksurface, and can slide to any horizontal position.
- \* Includes steel ball bearing slides and recessed handles. 100% full extension.
- \* Each unit comes with a lock and 2 keys. Keyed-alike and master locks are available.
- \* 16 3/4" wide.
- \* Lap Drawer
- \* 21 3/8" wide x 18 3/4" deep. Lock not available. Steel ball bearing slides and full length integrated handle.

Lista Performance Requirements (cont.)

**Furniture Specification** 

Printed: 4/14/2017

12640 - Desks

Spec

Item Furniture

No. Selection Qty Description

Work Benches, etc. n/a Lista - Lab Work Benches, Tables and Storage Cabinet Performance Requirements

Lista Performance Requirements (cont.)

#### \* CPU Holder

\* Adjustable pullout CPU holder has storable slide travel of 19". 360° rotation. Accommodates CPU width range of 2"-8 1/2", CPU height range of 11"-22".

## **Accessory Options**

## \* Privacy Panels

\* Steel privacy panels enclose ends and back of bench. Finished to match frame.

## \* Under Shelf

\* For extra storage space under your benches. 18" (46 cm) deep lower steel shelf fastens to the leg braces.

## \* Fixed Heavy Gauge Footrest

\* Channel steel footrest fastens to leg braces.

## \* Back And End Stops

\* Steel stops fasten to worksurface to provide back and end stops. Stops extend approx. 4" above work-bench top. End stops are 30" deep and have rounded front corners. Back stop can also be attached to riser shelf.

## \* Outlet Strip

 Surface mounts to top or bottom of worksurface. Lighted on/off switch. Includes 6' power cord and circuit breaker. Painted silver finish.

#### **Riser Options**

## Riser Shelf With Box Supports

\* 14" (36 cm) deep shelves are finished in either standard laminate, static dissipative laminate or butcher block to match specified worksurface. (Other materials available upon request.) Steel box supports are 19" (48 cm) high and 11" (28 cm) deep.

## \* Light Fixture For Under Shelf

\* Fastens to underside of riser shelf with wood screws. Includes acrylic diffuser, 7 1/2' power cord and rocker switch. Lights feature economical electronic ballasts and come complete with T8 fluorescent lamp.

#### \* Electrical Panel Insert For Box Support

- \* The panel insert includes illuminated I5 Amp circuit breaker, 4 duplex receptacles and 7.5' powercord. Electrical panels can be used on one or both shelf supports and can be purchased with riser shelf or added later. CSA listed.
- \* 20 Amp and GFCI available on request.

Lista Performance Requirements (cont.)

# VA Puget Sound Health Care System (VAPSHCS) Building 101, Seattle, WA

**Furniture Specification** 

Printed: 4/14/2017

12640 - Desks

Spec

Item Furniture

No. Selection Qty Description

Work Benches, etc. n/a Lista - Lab Work Benches, Tables and Storage Cabinet Performance Requirements

Lista Performance Requirements (cont.)

## **Vertical Space Integrator (VSI) System**

- \* The VSI (Vertical Space Integrator) System is designed to expand the efficiency of any workbench, regardless of manufacturer.
- \* Frames are sturdy, heavy gauge steel, and are slotted front and back at 1" increments for mounting accessories.
- \* Starter frames consist of 2 upright posts and a horizontal rail. Adder sets consist of an additional upright and horizontal rail.
- \* Foot plate is 2 3/4" x 4".
- \* Shelves
- \* Shelves can be mounted parallel to the worksurface or at 15°. Capacity is 100 lbs. (45kg), evenly distributed.

#### \* Power Options

- \* Horizontal power beam has 8 receptacles, lighted power switch and 15 amp circuit breaker.
- Vertical power strip mounts vertically to front and back of upright.
- \* Bracket and hardware supplied.
- \* Lighted on/off switch and 7.5' power cord with circuit breaker are included.
- \* Fixture and brackets are black.

#### \* Monitor Arm

- \* Basic flat panel monitor arm supports 18 lbs. (8kg), maximum reach 16" (407mm).
- \* Articulates horizontally. Full function flat panel monitor arm supports 26 lbs. (12kg), maximum reach 15.9" (404mm). Articulates horizontally and vertically.

#### \* Louvered Panel

\* Sturdy painted steel louvered panel, holds hanging plastic bin boxes, tool or supply holders. 18" high. Adjusts vertically in 1" increments.

#### \* Light Fixture Assembly

- \* Twin tube fluorescent light fixture. Uses energy-saving T8 lamps and electronic ballasts.
- \* Comes complete with (2) 32 watt lamps, parabolic diffuser and on/off switch.
- \* Color trim attaches to front lip of fixture. Includes 9' power cord.

### **NS Mobile Carts and Companion Cabinets**

- \* Lista's shallow depth NS light duty cabinet line, with a housing size of 16 7/8" wide x 22 1/2" deep, is a space-efficient and highly maneuverable mobile cart or companion cabinet.
- \* Depending on worksurface height, NS cabinets can be put beneath an All-Purpose Arlink 7000 workbench for convenient storage.

Lista Performance Requirements (cont.)

# VA Puget Sound Health Care System (VAPSHCS) Building 101, Seattle, WA

**Furniture Specification** 

Printed: 4/14/2017

12640 - Desks

Spec

Item Furniture

No. Selection Qty Description

Work Benches, etc. n/a Lista - Lab Work Benches, Tables and Storage Cabinet Performance Requirements

Lista Performance Requirements (cont.)

#### \* NS Mobile Cart

- \* For extra storage space under or adjacent to your benches.
- \* NS Mobile Carts (17 1/2" W x 26" D x 31 1/2" H) Shelf Only
- \* NS Mobile Carts (17 1/2" W x 26" D x 31 1/2" H) with Drawers
- \* \*drawers are full extension, 165 lb. capacity, with 12" wide x 18" deep usable inside drawer dimensions

#### \* NS Mobile Cabinet

- \* A cost-competitive, space-efficient and highly maneuverable mobile cabinet.
- \* Full extension drawers with a weight capacity of 165 lbs. (75kg).
- \* Models whose part number ends in "A" come with pre-configured drawer interior sets.
- \* NS 450 Mobile Cabinets (16 7/8" W x 22 1/2" D x 26 1/2" H).
- \* NS 600 Mobile Cabinets (16 7/8" W x 22 1/2" D x 32 3/8" H).

ilding 101, Seattle, WA

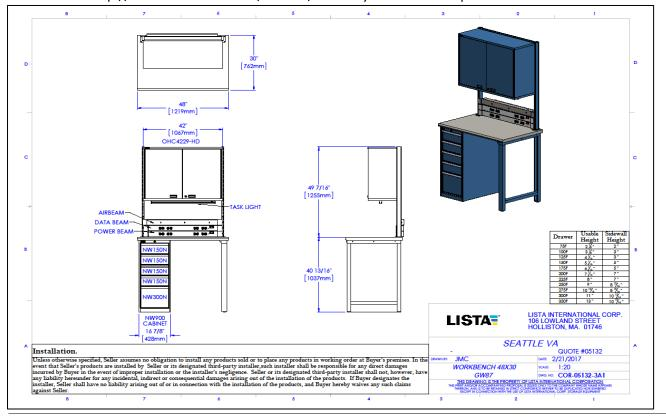
Printed: 4/14/2017

12640 - Desks

Spec				
Item	Furniture			
No.	Selection	Qty	Description	
WB-01	Workbench	4	As manufactured by	Lista International Corporation
	(48" x 30")		Each Workbench to (	Consist of:
		(1)	QQCSTOP-48x30BN	Chemsurf top 48x30 Bullnose black
		(1)	WBLL39.5X28.5	Lista Leg, w/Glides 39.5h x 28.5d
		(1)	NW900	NW Housing, 16-7/8w x 28-1/2d
		(4)	NW150N	NW Drawer, 5-1/16 Usable Ht, 165lb Cap.
		(4)	NWDR212-150	NW Drawer Layout, 12 Compartments
		(1)	NW300N-FFH	NW File Drawer
		(1)	NXF/SM4248	Nexus Frame 42w x 48h
		(1)	>4191	Powerbeam, 8 outlets & USB 42"
		(1)	>4188	Databeam SS, 8 Data Ports 42"
		(1)	>8846	Airbeam SS, 2 - 1/4 NPT Outlets 42"
		(1)	OHC4229-HD	Overhead Cabinet - Hinged Door, 42" Wide
		(1)	NX/OHC-BRK29	Nexus OHC Mounting Brackets (Pair), 29 High
		(1)	SP12730-34	Undershelf LED Light Fixture 34"
			Finish: #LG Light Gr	rey

Performance Specification: See Performance Specification requirements within this section.

Note: Selected offeror will be responsible for assembly of this unit. For assembly instructions go to: http://lista-automotive.com/contact/assembly-instructions.aspx.



Locations: GW87 4

## **VA Puget Sound Health Care System (VAPSHCS) Building 101, Seattle, WA**

**Furniture Specification** Printed: April 25, 2017

12640 - Desks

Spec	Furnituro				
Item	Furniture	0.	Description		
No.	Selection	Qty	Description		
WB-02	Workbench	1	As manufactured by	Lista International Corporation	
	"L" Shaped		Each Workbench to Consist of:		
	(96" x 30")	(1)	QQCSTOP-9630/BN	Chemsurf top 96x30 bullnose black	
	with 60"	(1)	QQCSTOP-3030BN	Chemsurf top 30x30 bullnose black	
	Left Return	(2)	WBLL39.5X28.5	Lista Leg, w/Glides 39.5h x 28.5d	
		(1)	>CP-12	Connecting Bracket	
		(1)	>WBTSC96/LLNW	Top Support Rail, pair	
		(1)	NW900	NW Housing, 16-7/8w x 28-1/2d	
		(4)	NW150N	NW Drawer, 5-1/16 Usable Ht, 165lb Cap.	
		(4)	NWDR212-150	NW Drawer Layout, 12 Compartments	
		(1)	NW300N-FFH	NW File Drawer	
		(1)	NXF/SM4248	Nexus Frame 42w x 48h	
		(1)	NXF/SM4248A	Nexus Adder Frame 42w x 48h	
		(2)	>4191	Powerbeam, 8 outlets & USB 42"	
		(2)	>4188	Databeam SS, 8 Data Ports 42"	
		(2)	>8846	Airbeam SS, 2 - 1/4 NPT Outlets 42"	
		(2)	SP12730-34	Undershelf LED Light Fixture 34"	
		(2)	OHC4229-HD	Overhead Cabinet - Hinged Door, 42" Wide	
		(2)	NX/OHC-BRK29	Nexus OHC Mounting Brackets (Pair), 29 High	

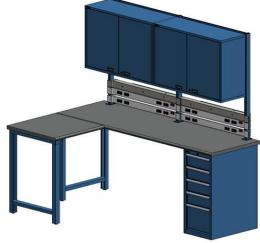
Finish: #LG Light Grey

Performance Specification: See Performance Specification requirements within this section.

Note: Selected offeror will be responsible for assembly of this unit. For assembly instructions go to: http://lista-automotive.com/contact/assembly-instructions.aspx.



See page 2 for imagery and additional spec details.



Section 12640: WB-02

Locations:

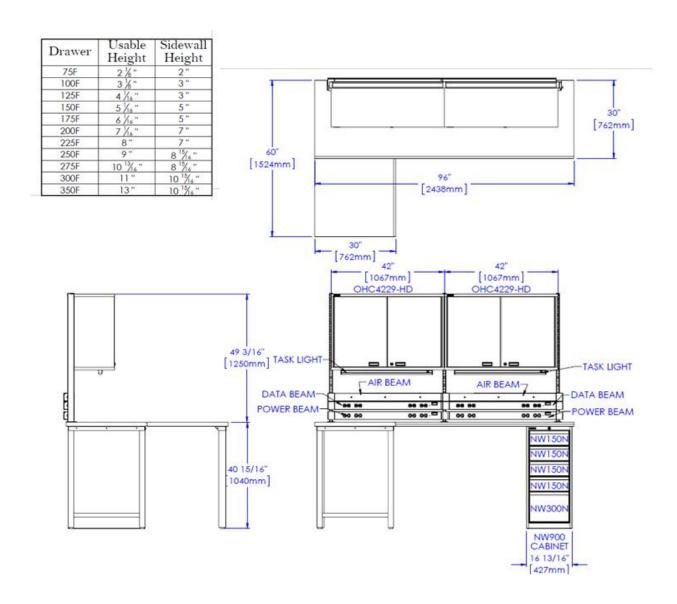
**GW87** 1

WB-02 Workbench "L" Shaped (96" x 30") with 60" Left Return (cont.)

Printed: April 25, 2017

12640 - Desks

WB-02 Workbench "L" Shaped (96" x 30") with 60" Left Return (cont.)



# VA Puget Sound Health Care System (VAPSHCS) Building 101, Seattle, WA

Furniture Specification
Printed: 4/14/2017

12640 - Desks

Spec					
Item	Furniture				
No.	Selection	Qty	Description		
WB-03	Workbench	1	As manufactured by	Lista International Corporation	
	(72" x 30")		Each Workbench to Consist of:		
		(1)	QQCSTOP-7230BN/BLACK	ChemSurf top 72x30 bullnose black	
		(1)	WBLL39.5X28.5	Lista Leg, w/Glides 39.5h x 28.5d	
		(1)	NW900	NW Housing, 16-7/8w x 28-1/2d	
		(4)	NW150N	NW Drawer, 5-1/16 Usable Ht, 165lb Cap.	
		(4)	NWDR212-150	NW Drawer Layout, 12 Compartments	
		(1)	NW300N-FFH	NW File Drawer	
		(1)	NXF/SM6048	Nexus Frame 60w x 48h	
		(1)	>4691	Powerbeam, 10 outlets & USB 60"	
		(1)	>4688	Databeam SS, 8 Data Ports 60"	
		(1)	8951	Airbeam: SS; 3 - ¼ NPT Outlets; 60	
		(2)	OHC3029-HD	Overhead Cabinet - Hinged Door, 30" Wide	
		(2)	NX/OHC-BRK29	Nexus OHC Mounting Brackets (Pair), 29 High	
		(1)	SP12730-34	Undershelf LED Light Fixture 34"	

Finish: #LG Light Grey

Performance Specification: See Performance Specification requirements within this section.

Note: Selected offeror will be responsible for assembly of this unit. For assembly instructions go to: http://lista-automotive.com/contact/assembly-instructions.aspx.

See page 2 for imagery and additional spec details.



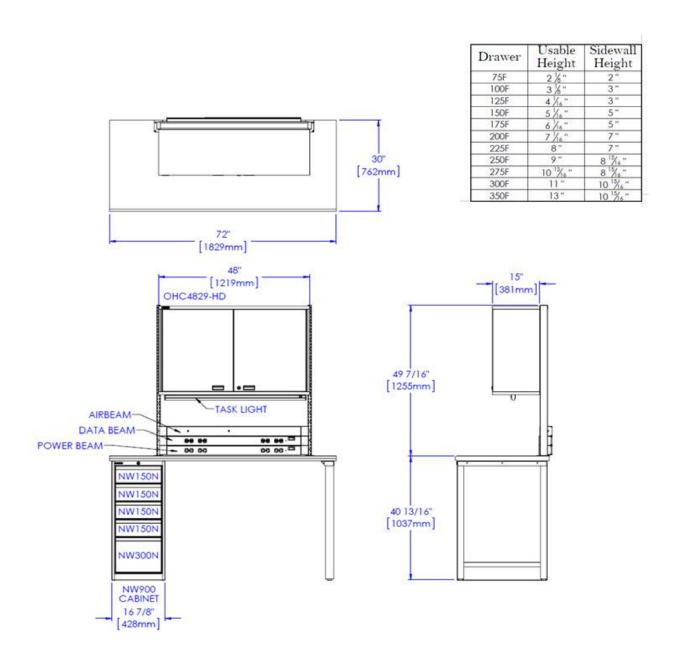
Locations:

GW67 1

WB-03 Workbench (72" x 30") (cont.)

12640 - Desks

WB-03 Workbench (72" x 30") (cont.)



# VA Puget Sound Health Care System (VAPSHCS) Building 101, Seattle, WA

Furniture Specification
Printed: April 25, 2017

12640 - Desks

Spec					
Item	Furniture				
No.	Selection	Qty	Description		
WB-04	Workbench	1	As manufactured by	Lista International Corporation	
	(120" x 30")	30") Each Workbench to Consist of:			
		(1)	V-BTOP-120X30	Butcher block top 120" x 30"	
		(1)	NXF/SM4248	Nexus Frame 42w x 48h	
		(1)	NXF/SM4248A	Nexus Adder Frame 42w x 48h	
		(1)	NXF/SM2448A	Nexus Adder Frame 24w x 48h	
		(2)	OHC4229-SD	Overhead Cabinet - Sliding Door, 42" Wide	
		(2)	NX/OHC-BRK29	Nexus OHC Mounting Brackets (Pair), 29 High	
		(2)	SP12730-34	Undershelf LED Light Fixture 34"	
		(2)	>4191	Powerbeam, 8 outlets & USB 42"	
		(2)	>4188	Databeam SS, 8 Data Ports 42"	
		(1)	NXPP/2418	Nexus Pegboard Panel	
		(1)	NXPP/2430	Nexus Pegboard Panel	
		(2)	MP900	MP Housing, 22-3/16w x 28-1/2d	
		(2)	MP150F	MP Drawer, 5-1/16 Usable Ht, 440lb Cap.	
		(2)	MPDR209-150	MP Drawer Layout, 9 Compartments	
		(1)	FD750/27L	FD Door Left 27U	
		(1)	FD750/27R	FD Door Right 27U	
		(2)	MP-AS	Adjustable Shelf	
		(2)	MP-BS	Bottom Shelf	
		(1)	WBLL39.5X28.5	Lista Leg, w/Glides 39.5h x 28.5d	
			Finish: #LG Light Grey		

Performance Specification: See Performance Specification requirements within this section.

Note: Selected offeror will be responsible for assembly of this unit. For assembly instructions go to: http://lista-automotive.com/contact/assembly-instructions.aspx.

See page 2 for imagery and additional spec details.

Locations:

GW88 1

WB-04 Workbench (120" x 30") (cont.)

Printed: April 25, 2017

12640 - Desks WB-04 Workbench (120" x 30") (cont.)

